Anritsu envision : ensure

Signalling Tester MD8475A MD8475B










Do you use a base station simulator to reproduce any of the world's communications systems on the workbench?







yes

10

Do you have a hard time preparing complex measurement scenarios?





Do you know any complex measurement scenarios that are required for most base station simulators?







Does your base station simulator meet the latest communications standards?



10

Q.3

Q.3

yes

Does your base station simulator meet the existing communications standards?








Here's the Base Station Simulator It Answers All Your Questions.

Reproduce the world's communications systems in a small workbench.

As mobile terminals, such as smartphones, become increasingly high performance and diversified to enhance the user experience, carriers are starting to deploy LTE-Advanced technology as the next stage after LTE in speeding-up networks and meeting the needs of smartphone users. Additionally, the automotive world is pushing forward with new innovations, such as the connected car and self-driving vehicles, based on wireless communications technologies.

The Signalling Tester MD8475A/MD8475B is a base station simulator reproducing communications between base stations and UEs. It supports the full range of communication standards including LTE, and the Anritsu SmartStudio user interface, eliminates the need to create complex test scenarios, assuring efficient tests of complex UEs.



MD8475B



See page 40 for more details

For R&D of Automotive Solutions and Wireless Connectivity

Anritsu

(M)

a

. .

Signalling Tester / Base Station Simulator





See page 28 for more details

うつつ 0 0 0

0

me)

0 -)





<u>Smart^wStudio</u>

Scenario-less UE Function Tests using SmartStudio

See page 10 for more details

POINT 2



Automated Confirmation of Existing Mobile Functions using SmartStudio Manager See page 12 for more details

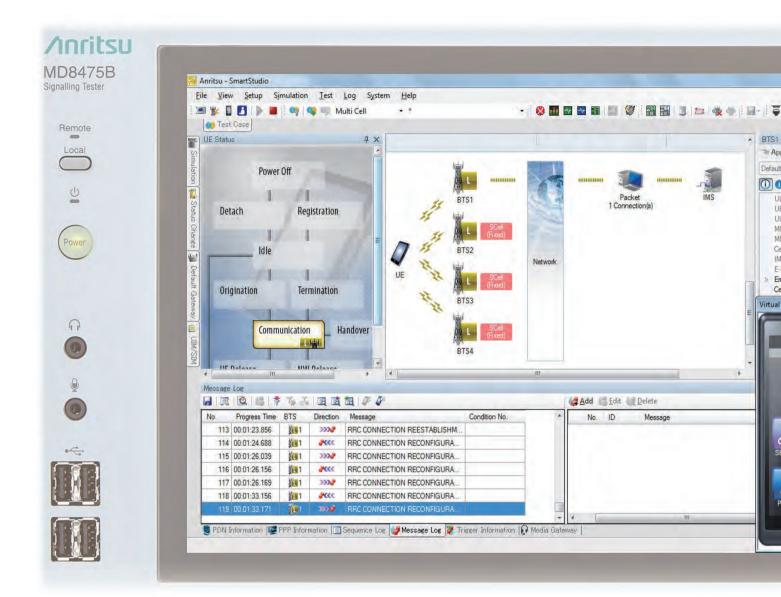
POINT 3

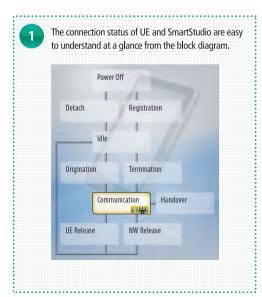


All-in-One Support for LTE and Other Communications Systems

See page 12 for more details

SmartStudio — Changing the Smartphone

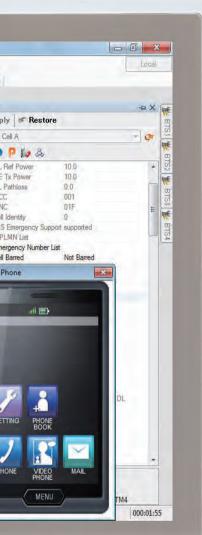






Test Environment





Double-clicking the base station band

Changes to base station parameters

during testing are reflected immediately

2

13

m. KX

- 12

displays the base station status.

3

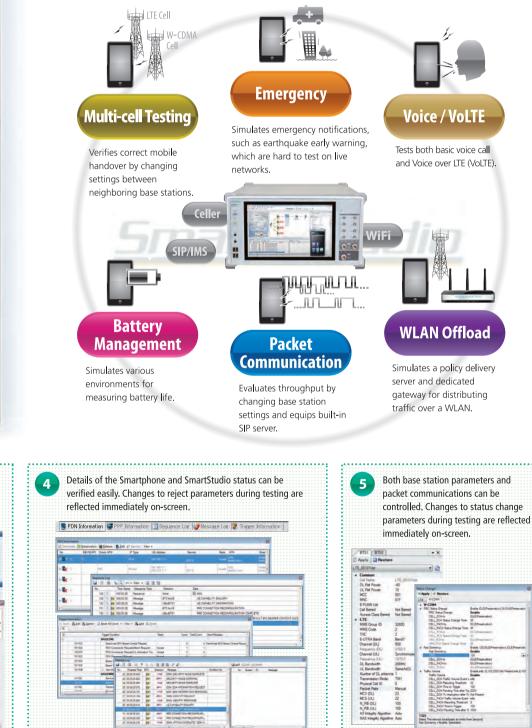
A formations of

POINT 1

Scenario-less Mobile Phone Function Tests using SmartStudio

Supports Versatile Smartphone Tests

Complex tests of multifunction smartphones are supported by the all-in-one MD8475A/MD8475B with interactive SmartStudio interface.



.....

11



POINT 2Automated Confirmation of Existing Mobile Functions using SmartStudio

SmartStudio Manager helps improve development efficiency by automating checks of existing functions at UE development, such as Voice, SMS send/receive, and other tests.



POINT 3 All-in-One Support for LTE and Other Communications Systems

All the world's main communications technologies, such as triple-system LTE/W-CDMA/GSM mobiles and TD-LTE/TD-SCDMA/GSM as well as LTE hybrids, can be tested using the all-in-one MD8475A/MD8475B. (Requires installation of optional units and software for each systems).



Voice Call/VoIP/VoLTE

Mobile phones are becoming increasingly multifunctional as the worldwide mobile market expands and diversifies. As a result, mobile developers developing new hardware and services require increasing numbers of tests, such as maximum throughput, VoLTE and handover. As an example, battery tests must now not only include standby consumption, but also measurements while web browsing, video streaming, etc. Anritsu's MD8475A/MD8475B is the ideal cost-effective tool for these complex multiple tests and evaluations.

Configuring Multi-cell Test Environment

Performing UE tests between communications systems (handover tests) usually requires set-up of several measuring instruments and creation of complex scenarios. SmartStudio eliminates these problems by providing a simple test environment for fast and efficient testing.

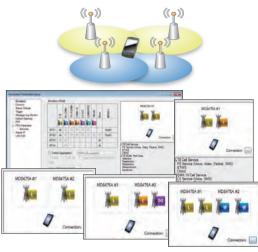
Multi System Configuration

Roaming and power consumption tests of UEs require multi-cell connections.

The MD8475A supports dual-RF tests. And MD8475B supports up to 8RF tests.

The SmartStudio GUI makes it easy to set multi-system test

environments, especially for the latest Carrier Aggregation (CA) wireless standards.



2-cell Testing Support by SmartStudio (MD8475A)

Multi-cell Test Configurations

Tests of UEs moving between cells take the Selection, Redirection, Handover, and other conditions into consideration, depending on the UE and base station conditions. SmartStudio can register these UE and base station conditions, including the RF power, as a test case, making it quick and easy to evaluate UE behaviors and reproduce failures. Test cases are also useful for general UE evaluations when reproducing Handover failures.

C Territorian and the second sec	PERILE IN	
A selection in the sele	0 0	
195 - 197 - P. Billionschaftsminist 2010 - Dennis Starter Scholar Committee Scholar Starter 2010 - Scholar Schola		

Small-cell Switching Tests

Macrocell, small-cell, and femtocell base stations are being installed to provide wide coverage for people moving freely between base stations; SmartStudio provides easy test sequences for preferential capture of small-cells.

✓: Supported

✓: Supported

Cell 2 Cell 1	LTE FDD/TDD	W-CDMA/HSPA/ HSPA Evolution/ DC-HSDPA	GSM/GPRS/EGPRS	TD-SCDMA/TD-HSPA	WLAN
LTE FDD/TDD	√*1,*2	√	√	✓	√*3
W-CDMA/HSPA/HSPA Evolution/DC-HSDPA	✓	√	√	—	√*3
GSM/GPRS/EGPRS	✓	✓	\checkmark	✓	√*3
TD-SCDMA/TD-HSPA	✓	—	\checkmark	✓	√*3
WLAN	√*3	√*3	√*3	√*3	√*3

*1: Two MD8475A units are required for MIMO connection.

*2: LTE-FDD/TDD Joint CA test is not supported.

*3: The WLAN Offload test requires a separate WLAN access point.

2-cell Testing Support by SmartStudio (MD8475B)

Cell 2 Cell 1	LTE FDD/TDD	W-CDMA/HSPA/ HSPA Evolution/ DC-HSDPA	GSM/GPRS/EGPRS	TD-SCDMA/TD-HSPA*2	WLAN
LTE FDD/TDD	✓	✓	\checkmark	✓	√*
W-CDMA/HSPA/HSPA Evolution/DC-HSDPA	✓	✓	✓	—	√*
GSM/GPRS/EGPRS	✓	√	✓	✓	√*
TD-SCDMA/TD-HSPA*	✓	—	✓	✓	√*
WLAN	√*	√*	√*	√*	—

*: The WLAN Offload test requires a separate WLAN access point.

Multi-cell Testing Support by SmartStudio (MD8475B)

Cell 1	Cell 2	Cell 3	Cell 4
LTE	LTE	LTE	—
LTE	LTE	W-CDMA	—
LTE	LTE	GSM	—
LTE	LTE	TD-SCDMA	—
LTE	LTE	LTE	LTE

Configuring Multi-cell Test Environment

Carrier Aggregation Tests

The MD8475A/MD8475B supports LTE CA 2CC/3CC/4CC/5CC for throughput performance tests of UEs, such as smartphones using high-speed data networks.

	MD8475A	MD8475B
Configuration		
Operation Software	Smart	Studio
Required CA Option	MX847550A-040	MX847550B-040 MX847550B-041 (3CC) MX847550B-042 (4CC) MX847550B-043 (5CC) MX847570B-051
RF	1TX/1RX (standard), 2TX/2RX (option)	4TX/2RX (standard), 8TX/4RX (option)
Support for DL CA	2CC SISO 2CC MIMO (2×2)*	2CC SISO 2CC MIMO (2×2) 2CC MIMO (4×4) 3CC SISO 3CC MIMO (2×2) 3CC MIMO (4×4) 4CC SISO 4CC MIMO (2×2) 4CC MIMO (4×4) 5CC MIMO (4×4)
UE Category	Cat.4, Cat.6	Cat.4, Cat.6, Cat.9, Cat.11, Cat.16, Cat.18, Cat.19

*: Two MD8475A units are required.

Simple Throughput Test Environment (MD8475B)

Throughput testing until now

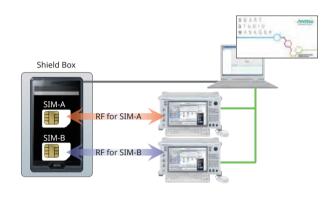
- It needs to be adjusted for each application about radio layer settings and server settings.
- Performance depends on the PC specification and the load of Ethernet.

SIM Connectivity Test

Dual SIM Dual Standby (DSDS) and Dual SIM Dual Active (DSDA) tests of dual-SIM UE can be performed using two sets of MD8475A/ MD8475B. Additionally, Single SIM Dual Standby (SSDS) and Single SIM Dual Active (SSDA) of single-SIM UE can be performed using one MD8475A/MD8475B. These test environments can be fully automated using SmartStudio Manager.

Test Example:

The power consumption and throughput of a dual-SIM UE can be confirmed while the UE is making a voice call using SIM1 and transferring packet data using SIM2.



Throughput testing using MD8475B

- Single GUI supports to adjust for each application about radio layer settings and server settings.
- Performance is independent from PC specification and the load of Ethernet.



For the transmission and reception of the UE, use iPerf application which is widely used for throughput testing.

Signalling Tester MD8475A/MD8475B Applications

Data Packet Communications

Data packet communication environments are complex, but SmartStudio makes it easy to resolve troublesome packet bottlenecks, shortening evaluation times.


Versatile Server Environment

Because the MD8475A/MD8475B pre-installs Windows 7, commercial application servers can be easily installed.



Status Evaluation

A full line of function tools can be used to check communication status, including throughput, ACK/NACK counts, and RF monitoring. Simultaneous checking of multiple layers allows quick troubleshooting during data communications.



Genuine Application Test Environment

Connecting the MD8475A/MD8475B to the Internet supports Web application tests using UEs under development to verify actual in-use power consumption and throughput before market release.



Voice Call Evaluation Environment

The need for voice-call evaluations has not changed even with the spread of LTE services. However, some voice-call test items, such as the access barred condition and emergency calls, are not easily evaluated on live networks. SmartStudio supports comprehensive evaluation of UE under high-load conditions, such as testing of simultaneous voice calls and other functions.

3G/2G Voice Calling Test

Just making voice settings using SmartStudio is all that is necessary for voice tests with the MD8475A/MD8475B.



Multimedia Interface Software MX847508B



Setting Roaming and Registering Address Book

When performing incoming-call tests of W-CDMA/GSM UE, SmartStudio can display any of 'Public', 'National', 'International', and 'Unknown' on the UE. Additionally, when the incoming call number matches a preregistered number in the address book, the name associated with the number is displayed.



Setting Identify Type

When performing incoming call tests of W-CDMA/GSM UEs, either IMSI or TMSI can be chosen for the UE Caller ID using Paging.



Voice Call Evaluation Environment

Voice over LTE Tests

Since LTE uses the data network, Voice over LTE (VoLTE) communications also use the data network; SmartStudio simplifies VoLTE tests.

Loopback Tests of VoLTE/Video

The SmartStudio CSCF function supports VoLTE tests (AMR/W-AMR Codec, etc.) in the loopback mode.

In addition to an IMS server, VoLTE tests require a variety of LTE settings about multi-PDN. Not only does SmartStudio support multi-PDN*¹, but it also supports packet filter and QoS settings. Additionally, loopback audio data can be changed using the RTP function.

At VoLTE loopback testing, as well as looping voice data sent to the terminal from the network back from the terminal, the voice data can be changed to the MUTE status or to a fixed pattern to perform communications quality tests and battery consumption measurements requiring good reproducibility.*²



Service Name

001 9 0 0o5

RLC SN Field Length 10bt

User Setting (Scan TFT IE)

PDCP SN

Send TFT IE

12ba

QK Cancel

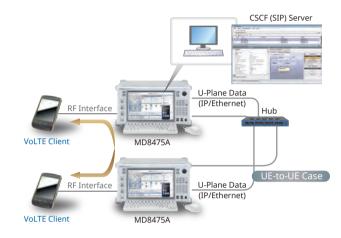
240

TFT IE (Format LV): BLC/PDCP RLC/PDCP Mode AM •

Real

End-to-End Tests of VoLTE and Video Call

Voice over LTE can be tested between two LTE UEs in both directions using two MD8475A units to benchmark and evaluate calls between actual UEs.



*1: GSM and TD-SCDMA are not supported.

PDCP SN Reid Length 1264

Service Name - 2000

001 9 0 0oS

RLC/PDCP Mode AM

FLC SN Field Length 10bt

GoS

*2: Requires MX847570A-086 or MX847570B-086.

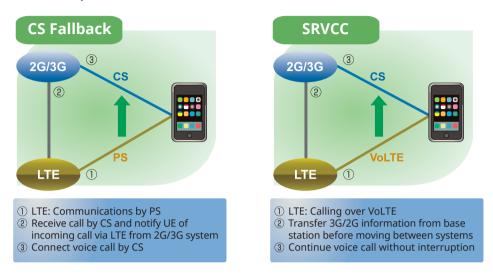
*3: RoHC settings require the MX847550A-060 or MX847550B-060 option. The RTP/VDP/IP (0x0001) and UDP/IP RoHC (0x0002) profiles are supported.

Sets RoHC*3 and TFT filter at Default Bearer and Dedicated Bearer

Voice Call Evaluation Environment

Testing Voice Calls from LTE to 3G/2G

A variety of technologies are used when a UE moves between systems from an LTE to 3G/2G cell. Configuring a 2-cell test environment using SmartStudio supports LTE and 2G/3G system voice call tests such as CS Fallback and SV-LTE (Simultaneous Voice and LTE).

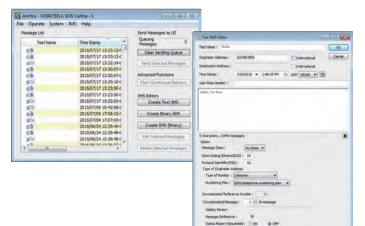


SMS Tests

SMS and MMS are popular messaging services used worldwide. Exchanges between UEs as well as the number of verification items are both increasing because more direct control of UE is being attempted now.

Sending/Receiving SMS Text Messages

SmartStudio has a dedicated SMS server supporting sending and receiving of SMS messages at any PS or CS network setting. Multiple SMS messages can be preregistered for continuous sending and CBS messages can be sent too.



Sending Binary SMS

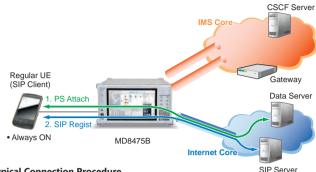
The MD8475A/MD8475B can send binary messages as SMS supporting remote control of the UE. Additionally, general evaluations, such as behavior when receiving an SMS during a voice call, can be evaluated to help prevent problems occurring in the field.



IMS Service Tests

SmartStudio has a built-in standard server environment for running IMS server functions for easy service tests, including VoLTE, SMS over IMS, etc.

SIP Registration of a Non-IMS UE



Typical Connection Procedure

1. PS Attach: Connect to Data server.

- → Get address using DNS, etc. 2. SIP Regist:
- → Depends on application.
- \Rightarrow One PDN is required.

Standard IMS Server Function

CSCF (Call Session Control Function)

Supports standard server function for VoLTE and SMS over IMS tests as well as voice data loopback function. IPsec is supported too.

DHCPv6 (Dynamic Host Configuration Protocol v6)

Allocates IPv6 address and notifies DNS/SIP server address to network node.

DNS (Domain Name Server)

Operates as DNS cache server.

NDP (Neighbor Discovery Protocol)

Supports function to transmit RA (Router Advertisement) and periodically transmit RA to RS (Router Solicitation).

NTP (Network Time Protocol)

The UE and MD8475A times are synchronized by sending time data in response to an NTP request.

PSAP (Public Safety Answering Point)

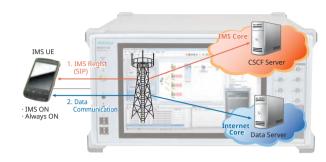
The UA (User Agent) and voice data loopback function support PSAP simulation for running IMS Emergency tests.

XCAP (XML Configuration Access Protocol)

This function supports updating, referencing, and deleting of XML format file data (XCAP documents).



SIP Registration of an IMS UE



Typical Connection Procedure

1. IMS Regist: Connect to CSCF server using SIP.

- 2. Data Communication: Connect to Data server.
- \Rightarrow Consequently, two or more PDN required.

SMS over IMS Setting

UE can register with CSCF server, and can transmit and receive SMS over IMS.

CSCF Address:	anritsu-cscf.com	Sign In.
CSCF Port:	5060	Close
SMSC's SIP-URI:	sip:2222@anritsu-cscf.com	-
User's SIP-URI:	sipuser@anritsu-cscf.com	-

Ping Sending Function

The Ping sending function is used to verify the connection of the device under test to the network.

Address:	192.168	.1.21			
Timeout:	3000	*	[ms]	Start	
Count:	10	(A.)	l I	Gencel	
-					
			bytes=32 time=28ms TTL=64		
Reply from	192.168	.1.21:	bytes=32 time=20ms TTL=64		4
Reply from Reply from	192.168 192.168	.1.21:	bytes=32 time=20ms TTL=64 bytes=32 time=22ms TTL=64		4
Reply from Reply from Reply from	192.168 192.168 192.168	.1.21: 1.21: 1.21:	bytes=32 time=20ms TTL=64 bytes=32 time=22ms TTL=64 bytes=32 time=18ms TTL=64		
Reply from Reply from Reply from Reply from	192.168 192.168 192.168 192.168 192.168	1.21: 1.21: 1.21: 1.21: 1.21:	bytes=32 time=20ms TTL=64 bytes=32 time=22ms TTL=64 bytes=32 time=18ms TTL=64 bytes=32 time=20ms TTL=64		
Reply from Reply from Reply from Reply from Reply from	192.168 192.168 192.168 192.168 192.168 192.168	.1.21: 1.21: 1.21: 1.21: 1.21: .1.21:	bytes=32 time=20ms TTL=64 bytes=32 time=22ms TTL=64 bytes=32 time=18ms TTL=64 bytes=32 time=20ms TTL=64 bytes=32 time=13ms TTL=64		
Reply from Reply from Reply from Reply from Reply from Reply from	192.168 192.168 192.168 192.168 192.168 192.168 192.168	.1.21: 1.21: 1.21: 1.21: 1.21: 1.21: 1.21:	bytes=32 time=20ms TTL=64 bytes=32 time=22ms TTL=64 bytes=32 time=18ms TTL=64 bytes=32 time=20ms TTL=64		- m

Extended CSCF Option MX847570A-080/MX847570B-080

Various conditions can be set for VoLTE/Video quasi-normal and abnormal tests. Moreover, VoLTE call and hang-up sequences can both be confirmed from SmartStudio. In addition, VoLTE/Video audio codec switchover tests are supported as well.

Virtual UA Calling/Release

VoLTE calling from the SmartStudio simulated UE (Virtual UA) is supported. In addition, any Virtual UA response can be set.



Network Fault

The occurrence of a server or network fault can be created.



Message Blocking

Ignore and Reply responses to specific messages can be changed arbitrarily.



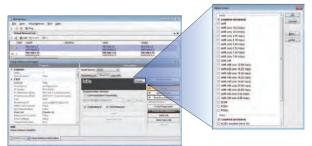
Multi-P-CSCF Settings

Up to three types of P-CDCF addresses can be notified to UE by one PDN to confirm correct UE operation for multiple addresses.



Voice Codec Switchover

Any codec can be sent from the MD8475A/MD8475B to the UE, and switchover tests, such as VoLTE \rightarrow Video, are supported too.



IMS Supplementary Service Option MX847570A-081/MX847570B-081

This option adds functions for simulating VoLTE/Video caller ID, call transfer and call hold. Various CSCF and XCAP service settings as well as supplementary service functions can be set.

Caller ID Display ON/OFF Function

After a call from the test UE, the caller ID (telephone number) display/block function can be checked at the Virtual UA status display field.



al UA 1

Call Hold

Forward to Virtual UA 2

Hub

Forwarding Function

At calling from the test UE to the Virtual UA, the call can be forwarded unconditionally to the specified destination. Further, using XCAP Service designates setting of forwarding conditions and the destination.



MD8475B

Call Hold/Resume Function

Both test UE and Virtual UA hold operations can be verified. In addition, the call can be resumed by pressing the Resume button.



VoLTE Conference Test

The 3GPP TS 24.605 defined VoLTE Conference Call functions can be tested.





	3GPP TS 24.605
4.5.2.1.1	User joining a conference
4.5.2.1.2	User inviting another user to a conference
4.5.2.1.3	User leaving a conference
4.5.2.1.4	User creating a conference
4.5.2.1.5	Subscription for the conference event package
4.5.2.2.1	Conference focus
4.5.2.2.2	Conference notification service
4.5.2.7	Actions at the destination UE
4.6.1	Communication HOLD (HOLD)
4.6.3	Terminating Identification Restriction (TIR)
4.6.5	Originating Identification Restriction (OIR)

RCS Basic Option MX847570A-083/MX847570B-083

Rich Communication Suite (RCS) is the next evolutionary step in deploying existing simple voice and messaging (SMS, MMS) services on various networks and UEs with "rich" communications.

Installing this software supports RCS defined tests of Instant Messaging (IM), Address Book, and Contents sharing.

Item	Note
Configuration & Registration	HTTP (S) based support
Capability Discovery	
Standalone Messaging	
1-to-1 Chat	
Group Chat	
File Transfer	
Content Sharing	
Social Presence Information	Geolocation service not supported
IP Voice Call	IR.92 based support Interaction with other RCS services not supported
IP Video Call (IR.94)	IR.94 based support

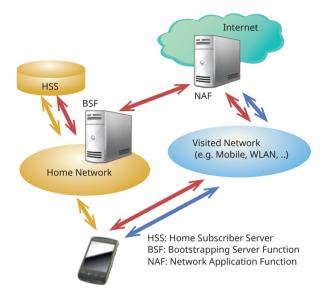
RCS Service Image



	6			- U			
	Provente	A Martin Contractor	a formation				
RCS	4	* TarpetSenike RCS. +					
England -	True heithesi con	Configuration Contants Messaging	UserA				
Teactor Mode	CP6	Address Book Chat File Transfer		Contant State La			
Configuration		And a state of the		Dellayor			
Delmit.res	CilderalDM754DecomentCo						
Messaging Server	4062	- 10. Of	- 0X	Normal -			
State Part	2005	Fram Ta- Date	Status File S	Mara			
MARINE ALA (2)			Informatio	Labor Co.			
Contempleta Fights	and the residence in all tarching must be		miorinauo	1			
Charlies Solution Re		Target Service RCS	*				
Group Char Sero File Thansile in G	1 300	The second se					
The Trainfer was in		Configuration Contents I	lessaging UserA				
Deterred Intelling	and the OPAGeneral day graph (Sector)	Profile Capability Addres	s Book Chat File T	ransfer Standalone M	essaging II * *		
frequence Server			and the provide the second	Constant Standard Internet	a subscription of the local division of the		
Stat Part	1001	Document C:WX847			3		
HTTP Content Selver	wavaleet.ligge.com	▲ <presence a1"="" xmins="unck</td><td>those inverses the</td><td>mins on a Dum om a vol</td><td>ors out oma.org</td><td></td><td></td></tr><tr><td>HTTP Past</td><td>- ED</td><td> <tuple id="> </presence>	Contraction (Contraction)	Inter Inde	va -		
HTTPS-Put	643	▲ <status></status>	Target Service RCS	*			
\$98,71.8	Faller	a «basic»	Continuation Contants	Messaging UserA	Inerit Liner C. Liner	Time E	
Explicit.	-300 Name	open		treas Book Chat File			
RespinseCorrel		▲ <op:service-desc< p=""></op:service-desc<>					
Raty-Aller	120	▲ <op:service-ir< p=""></op:service-ir<>	@ 145-1 Chat Ide		Graup Chat. Connecte	d	
4 UserList	(Count + 1)	org openr	To +sig GroupChalFo	cus201506031651590@	lest3cco Send	100	
# UserEntry(1)	User A	versión>	Response: Normal	* [] Add		Lane	
media in Chat		2.0		· · · · · · · · · · · · · · · · · · ·			
bies multimedia mer	stage in Vessaging Server.	▲ <contact></contact>	A. S. New		- April	Add User.	
		sip:+3301234	From To	Date attorn	allon	Status 15	
Analos Log - Vietus	al Network Information	2014-01-15T	"UserA" "Us	er 1"2015rtext		dalliverad	
			UserT_ Us	ar A" 2015/ Non-Te	of Data	delivered	
		2 (M	"User 1"1		Distantio		
				arget Service RCB		_	
				a contraction of the second se	and the second s		
				Configuration Confecta			
			10 VeerA' - *	Profile Capability Addre	ess Book Chat File To	shafer Standalone	Messaging
			<sip.gro1< td=""><td>Response Normal</td><td>·</td><td></td><td></td></sip.gro1<>	Response Normal	·		
			+sip.Gro. 7	and the second			
			UserEr_ 1		Data Tianafer	Dialys	and the second se
			R	Alwin	INSIG: NOR	and the second s	.Ser
				J UperB_ UperA_	2015/04/2 000%	Dettvered	- Vie
							Tree of
							100
							-
							- Base
							-
							1
			1.4	-			

GBA Authentication Option MX847570A-084/MX847570B-084

The software option references the 3GPP GBA Authentication algorithm to simulate the authentication procedure required when connecting to the Internet via networks other than Home Networks.

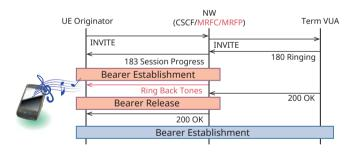


IMS Early Media Option MX847570A-085/MX847570B-085

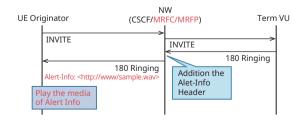
The software option simulates the IMS Early Media sequence. It supports MRFC, MRFP, etc., nodes and can authenticate service functions such as customized ringtones from the network side.

NRBT: Function for recovering RBT (ring back tone) from network rather than from UE

The recovery status (recovery possible/not possible/recovering/ stopped) for each session is displayed on the Information screen.



Alert-Info: Provides substitute ring back tone using Alert-Info, one of the Early Media switching function



RTP Frame Control Option MX847570A-086/MX847570B-086

This software controls the media data (RTP packets) during VoLTE communications. In addition to the MUTE condition and Fixed pattern, the data itself can be delayed; it can be used to configure the static stage required at audio evaluation and battery consumption measurement.



IMS Script Basic Option MX847570A-060/MX847570B-060 XCAP Script Option MX847570A-061/MX847570B-061

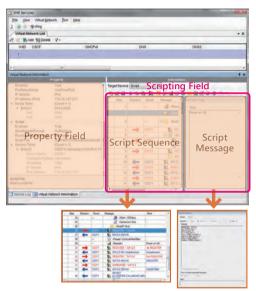
The software option can be used to edit and create SIP messages/XCAP messages using a ladder sequence to simulate the CSCF server/XCAP server behavior. Not only can configure a test environment from the service designing specification stage, but also user-specific tests, such as quasi-normal and abnormal conditions, can also be tested to easily support every test requirement.

Property Field:

Network parameters such as IP address are set here.

Scripting Field:

Sequence messages between the UE and CSCF are edited and executed here.



Script Message

IMS Log Import Option MX847570B-062

This software option enables importing Wireshark logs, and create IMS script automatically. This Script is editable using Add-in Sever window. This option help flexible evaluation of IMS.

IMS Options (MD8475A/MD8475B)

✓: Supported

						GUI C	ption				pting ion* ²
Section	Function	Outline	MX847570A MX847570B	MX847570A-080 MX847570B-080	MX847570A-081 MX847570B-081	MX847570A-083 MX847570B-083	MX847570A-084 MX847570B-084	MX847570A-085 MX847570B-085	MX847570A-086 MX847570B-086	MX847570A-060 MX847570B-060	MX847570A-061
	SIP REGIST Test	Function for verifying CSCF server Bind/Unbind operation	~	-	_	—	_	—	-	~	-
	IPsec	Function for on/off of IPsec (3DES, AES).	~	-	—	—	_	—	-	~	-
	DNS Server	Function for resolving address using DNS	~	-	-	—	_	-	-	-	-
	NTP Server	Function for synchronizing time using NTP	~	-	—	-	—	—	-	-	
	PSAP Server	Function for looping-back voice for IMS Emergency	~	-	—	—	—	-	-	~	-
General	X-CAP Server	Function for verifying service using XML file	~	-	—	—	—	-	-	-	1
	BSF Server	Function for verifying GBA	-	-	—	—	~	—	-	-	
	No Server (Network) Response Test	Function for verifying operation when no response due to error at server or network	-	✓	—	—	—	-	-	✓	 ✓
	Server Error Test	Function for verifying operation when error response received from server due to the error at server	-	~	_	_	_	_	_	~	~
	Multi P-CSCF	Function for reporting up to three P-CSCF servers to UE	-	~	_	-	—	-	-	-	
	Calling Sequence Test	Function for verifying call sequence from UE	~	-	—	—	_	—	—	✓	-
	Incoming Call Sequence Test	Function for verifying call sequence to UE	-	√ * ¹	—	-	—	—	-	~	_
	Voice Loopback Test	Function for looping-back and sending uplink voice data to verify call at UE side	~	-	_	-	_	_	-	~	
	Voice Loopback Test (fixed pattern)	Function for configuring the static stage required at audio evaluation and battery consumption measurement	~	_	_	_	_	_	~	_	_
	Early media Test	Function for verifying early media sequence and Ring Back Tone	-	-	—	—	_	~	—	-	-
	Disconnection (from UE) Sequence Test	Function for verifying disconnection sequence from UE	~	-	—	—	—	-	-	~	-
	Disconnection (from NW) Sequence Test	Function for verifying disconnection sequence from network	-	√ * ¹	—	-	—	—	-	~	-
	Called Party Busy Test	Function for verifying operation when called party busy	-	✓	—	—	—	-	-	~	-
VoLTE/	Called Party Not Found Test	Function for verifying operation when called party not found	-	 ✓ 	—	-	—	—	-	~	-
Video Telephony	Called Party No Response Test	Function for verifying operation when no response from called party	-	 ✓ 	—	—	—	—	-	~	
relephony	Codec Selection	Function for confirming VoLTE/VT traffic with any codec; also performs loopback	-	~	—	—	—	-	-	~	-
	VoLTE/Video Telephony Upgrade/Downgrade	Switches VoLTE/Video Telephony during call	-	~	_	_	_	_	_	~	_
	Call ID Display/Block	TS 24.607 verifies IMS test UE caller ID display ON/OFF	-	-	~	-	_	_	-	~	✓
	Incoming Call ID Display/Block	TS 24.608 verifies IMS test UE incoming caller ID display ON/OFF		_	~	-	_		_	~	 ✓
	Call Forwarding, Holding, Catchphone	Function for simulating TS 24.604, TS 24.610, TS 24.615 call forwarding, call holding, and catchphone functions	-	-	~	_	_	_	-	-	~
	VoLTE Conference Environment	Function for verifying TS 24.605 VoLTE Conference related tests (Event message, HOLD, etc.)	-	-	~	-	_	_	-	~	~
	Message Waiting Indication	Function for notifying users of voice mail services about arriving voice mail	-	-	~	—	_	_	-	✓	✓
	Configuration	Function for creating and updating UE configuration data using XML file	-	-	-	~	_	_	-	-	
	Presence	Function for referring UE configuration data using XML file	-	-	—	~	_	_	-	-	-
	Instant Messaging	Function for sending and receiving Instant Message using XML file	-	-	-	~	_	-	-	-	
RCS	RCS Address Book	Function for registering and saving UE contacts using RCS	-	_	_	~	_	_	_	_	
	1 to 1 Chat (CPM)	Function for 1 to 1 chat by connecting with CPM mode	-	-	—	~	_	_	-	-	_
	Group Chat	Function for multi party chat (Maximum 5 users)	-	-	-	~	_	_	-	-	
	File Transfer	Function for sending and receiving same files between users		_	_	~		-	_	-	-
	Contents Sharing	Function for sharing same files between users	-	-	—	~	_	_	-	-	
SMS over	SMS Message Send Test	Function for verifying UE SMS message sending	~	-	-	-	_	-	-	✓	 ✓
IMS	SMS Message Receive Test	Function for verifying UE SMS message receiving	 ✓ 	-		-			-	 ✓ 	 ✓
Pv6	IP Address Allocation Test (RA)	Function for verifying IP address setting at RA receiving	~	-	-	-			-	-	-
Addressing VoLTE	IP Address Allocation Test (DHCPv6)	Function for verifying IP address setting allocated from DHCPv6 server	 ✓ 	-		-			-	-	<u> </u>
Emergency Call	VoLTE Emergency Call (Voice)	Function for verifying IP VoLTE Emergency Call	-	~	_	-	–	_	-	-	-

*1: This option is unnecessary when a separate network-side UE is prepared. *2: The user must create the test message script

New Services

New network services are being deployed at an increasing rate, requiring more-and-more tests for UEs supporting such new services. The MD8475A/MD8475B makes it easy to support new mobile test environments.

WLAN Offload Tests

Offloading data traffic to WLAN networks is being deployed as a technology for preventing traffic congestion on mobile networks. The MD8475A/MD8475B supports a WLAN data offload test environment.

WLAN Offload Basic Option MX847570A-070/MX847570B-070

The software option provides functions for forwarding packets between the UE and networks with both Trusted non-3GPP Access and Untrusted non-3GPP Access authentication functions, as well as for monitoring packets graphically.

ePDG Option MX847570A-071/MX847570B-071

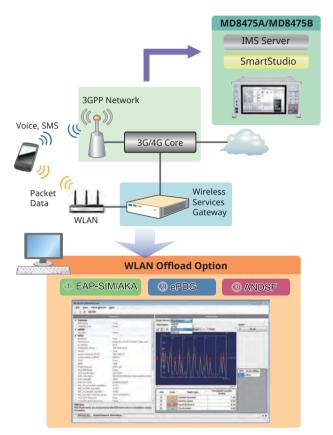
The software option supports the IKEv2 key exchange procedure and IPsec communications functions for Untrusted non-3GPP Access network authentication.

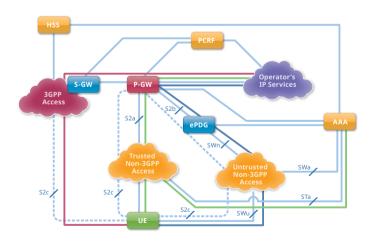
ANDSF Option MX847570A-072/MX847570B-072

The software option supports the function for setting and distributing the system selection policy between 3GPP and WLAN (distributes Policy and Discovery Information according to request from UE, and receives Location and Profile reports from UE).

Extended ePDG Option MX847570A-073/MX847570B-073

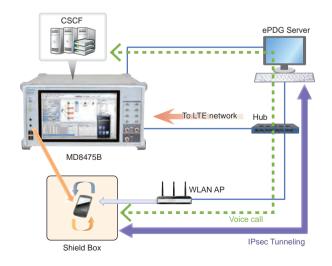
The software option supports configuration of an ePDG status fault test environment for inserting errors into the ePDG sequence, setting timeouts, etc. Additionally, this option can be used to support Fast Re-Authentication (EAP-SIM/EAP-AKA) tests without the need to generate UE-side authentication keys.





Wi-Fi Calling Evaluation Environment

Wi-Fi Calling is a function for making voice calls and sending/receiving SMS over WLAN. Using this function, voice calls can be made using the telephone number registered inside the SIM card. Combining the MD8475A/MD8475B with the WLAN option supports verification of Wi-Fi Calling voice calls as well as handover tests from VoLTE to Wi-Fi Calling and vice versa.



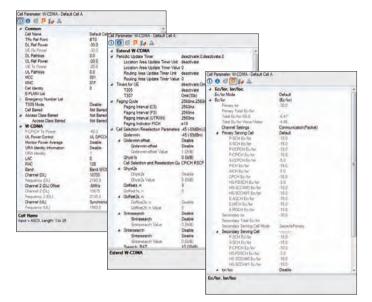
Power Consumption Test

SmartStudio supports detailed settings such as changes to the UE RF output and stopping packet communications.

Base Station Settings

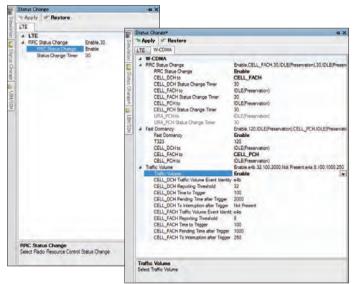
Any messages, such as Paging Cycle, UL TPC, etc., can be sent to the UE*.

Support W-CDMA CPC, Ec/lor, etc.



Packets Communication State (RRC State Change) Settings

When packets stop passing over the network during data packet communications, the Cell Status can be transitioned at a specific timing to switch the UE to any RRC State. This is useful for configuring a test environment simulating a real network when testing battery life.

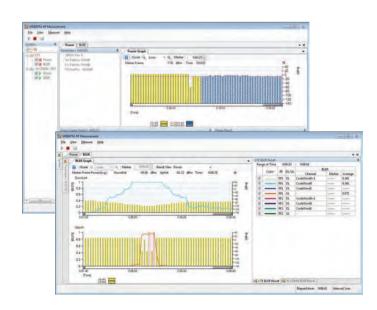


*: The settable items differ by the systems.

Check UE Tx RF Power

RF Measurement MX847506A Quick TRX Diagnosis MX847506B

Adding RF Measurement supports verification of UE Tx RF power. A UE power consumption test environment can be configured easily by combined use with SmartStudio base station settings from the UE. Further, BLER can be verified using graphical or tabulated data.



Power Consumption Test using SmartStudio Manager

The MX847503A SmartStudio Manager software is bundled with test cases for measuring the UE power consumption. In addition, the MX847503A can also control peripheral devices simultaneously, shortening the time required for configuring UE test environments.



Flexible Base Station Settings

Base station settings are essential for testing UE connections. Not only does SmartStudio support frequency band and Tx and Rx power settings, it can also be set to behave as a real base station.

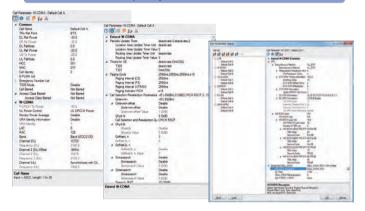
Setting Base Station Parameters

Cell Parameter Settings

Up to 32 base station parameters can be saved in one file to prevent setting errors and assure fast, smooth testing when making slight changes to frequency and bandwidth before retesting.




32 cells per system (Total 160 cells)



At-a-Glance Confirmation of UE Performance

Moving the mouse cursor over the SmartStudio UE icon displays a summary of the UE capability information for easy confirmation of the categories, bands, etc., supported by the UE under test.



System	Information Element	Example
	Access Stratum Release	Rel.12
	UE Category	4, 6, 9
LTE	Supported Band	1, 2, 3, 4
	Band Combination	1A-2A, 3C
	Band Combination (Rel.11)	1A-2A, 3C
	Access Stratum Release	Rel.10
W-CDMA	HSDPA Category (Rel.7/Rel.8)	10 (14/24)
W-CDIVIA	HSUPA Category	6
	Supported Band	I, II
	Access Stratum Release	Rel.9
TD-SCDMA	HSDPA Category	15
ID-SCDIVIA	HSUPA Category	6
	Supported Band	a, f
	GPRS Multislot Class	12
GSM/GPRS	EGPRS Multislot Class	12
	Supported Band	GSM E


Base Station Power Settings

The Tx/Rx power of the base station can be changed during testing to simulate Out-of-Service tests by stopping RF on Smartstudio.

ST Default Cal A MCC 001 MCC 001 DL Power: 10.0 dBr UL Power: 10.0 dBr	UE Cit: Transmission M Rate: MCS NRB	EC. U. 15.4546 (2.5556) 277 23 25 25
CL During Col A MCC 001 MIC: 017	LAC 0 PAC	Power Setup (BTS1) Image: Control of
		Downlink Ref Power -1400 -100 DL Parkoas: 00 ⊕ dB RS EPRE 550 dBw/15Hs Lipink Ref Power
		(100 (⊕) dB ())) 40.0 95.0 UL Patrices: 0.0 ⊕ dB (), Uplink Target Power Densey: -14.8 dBm/15/Hz (● Option)
		Difference T T Difference Difference Adjust Adjust Adjust Adjust Collision of Pathians Collision Collision </td

Setting Neighbor Cells

Neighbor cells can be set to display the mix of multiple cells for a UE graphically.



Creating Environment for Difficult Tests on Live Network

Some UE tests cannot be run on a commercial live network and are difficult on a test network. SmartStudio makes it easy to support these tests.

Reject Tests

Attach Reject/Ignore

By setting specific messages, UE connection request can be rejected when the UE tries to connect the base station.

In addition, the base station ignores messages from the UE by setting 'Ignore', enabling confirmation of the UE behavior when messages are ignored.



Barred Call and Emergency Call Tests

Access Class Control

Sometimes, carriers limit access at events where there are too many people trying to call at once or during abnormally busy times like New Year. SmartStudio can configure an access control test environment, which is difficult to do on a live network.

Emergency Call Test

Obviously, emergency calls cannot be tested on a live network but this is an essential test that must be performed. SmartStudio offers emergency call test settings and execution.

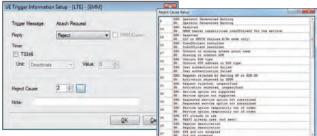
System	Control Method	Operation
	Not Barred	No Access Control
W-CDMA/	Barred	Call barring for all communications
GSM	Emergency	Call barring for communications except emergency call



APN Reject

By setting specific messages, UE connection request can be rejected when the UE connects to the network.





Emergency Alerts Tests

Using the built-in SmartStudio PWS center function supports sending of emergency alerts like earthquake and tsunami warnings to the UE*. ETWS/CMAS messages can be sent at any timing simply by selecting created/edited messages.

- ETWS (Earthquake and Tsunami Warning System used in Japan)
- CMAS (Commercial Mobile Alert System) North American Federal and state government system for sending standard-format text and audio messages to TV broadcast stations
- *: Supports LTE/W-CDMA/GSM.



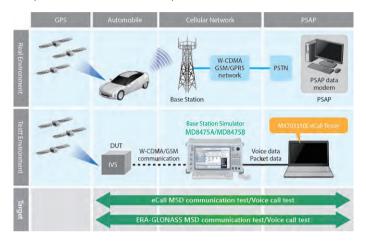
Signalling Tester MD8475A/MD8475B Applications

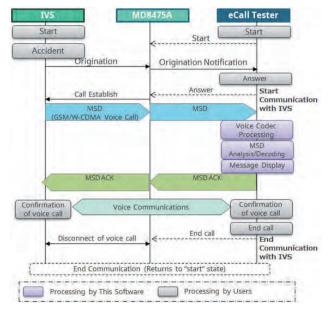
Configuring eCall Compliance to Application Test Environments

This solution makes it easy to configure an environment for emulating the eCall emergency rescue information system for automatically transmitting traffic accident information, including accident location, as well as for making voice calls to an emergency assistance Public Safety Answering Point (PSAP). Since emergency calls cannot be tested on live communications networks, combining the Signalling Tester MD8475A/B and eCall Tester MX703330E software is the perfect answer to testing IVS (In Vehicle System) communications functions.

eCall Tester MX703330E

The MX703330E emulates the eCall system IVS and PSAP communications sequence. It supports quasi-normal test of MSD timeout that are hard to simulate on a live network, as well as comparison of reference MSD (expected) and received data.





Features

- EN16454-compliant
- Implements communications sequence tests between IVS and PSAP
- Trace-displays status of eCall communications (MSD-Voice) and MSD communications (in-band modem)
- Displays in-band modem sequence and MSD decode data (conversion to meaningful data) execution results and outputs as data file
- Sets reference MSD (expected values) and displays results of comparison with received MSD
- Simulates base station operation in eCall Tester background, making specialist mobile protocol knowledge unnecessary for eCall evaluation
- Performs external control of eCall tester using SmartStudio Manager automation tool to perform PSAP operations

EU eCall Compliance Test

European Commission regulation (EU) 2017/79 approved sale of new M1 and N1 category in-vehicle eCall equipment from 31 March 2018. eCall is an emergency rescue information system for automatically transmitting traffic accident information, including accident location, as well as for making voice calls to an emergency assistance centre, or Public Safety Answering Point (PSAP).

The eCall Tester with EN 16454 PSAP server function supports configuration of the type-certification test environment. Additionally, the interactive GUI simplifies parameter changes, while display of real-time MSD analysis data improves the efficiency of precompliance testing, including debugging.

* M1 Category: Passenger vehicles with driver and 8 or less seats N1 Category: Trucks up to 3.5 tonnes max. load weight

	WK303330	-	-	and a second second	
Set DL-Reference Power	Die Bole Setup Syndetice Belp 0 2 0 0 0 Reference Roser	Logging Contest	agging Control Teld Passata		
	BT IN Service	BAS	No. Started time	Receive MSD asunt "	
PSAP Status	PERPARA	These .	4 2014/09/64 11/16/1 5 2014/09/64 11/16/1		
Off Hook: Makes call with IVS unit	Emergency Call	3.4	8 2014/09/04 13:28:1 7 2014/09/04 13:28:1		
via SmartStudio	At here	24	·8 2014/09/04 111271		
	State many	Con St.			
On HooK: Terminates call with	MSD Transfer	Sealers Lop		200	
IVS unit via SmartStudio	Trigger Sant Hack Ack Healt	Time	Dir. Mensape	*	
	Voice Call Operation SMS	2014/09/04 11:	27:52.7 - Off hook ex 27:53.0 - Comminicatio		
	(Sector)	2014/09/04 11:		tog Noting (2007)	
ERA-GLONASS Option	there is the I and I all an	2014/09/04 11:		post start (20sec)	
SMS function tab	intentinutes SIG	Received HillD 1	a.		
	SMS Earther	bReceive Type:3		-	
MSD Condition and Settings 🛛 —	and Braine	Maw MSD:	2014/09/04 11:28:05		
MSD Pull: Transmission to signal PSAP	erg upper		9414242424232323232334153617324	408414077351x.801084220300 "	
modem (pull mode)	HSD Recount	+ ECallHessage - 10 / 1			
Manual Reset: Force idle	To Dans Street Red.	+ meditrees			
Enable Timeout Test: Timeout setting	C an annual	+ control			
Linable fiffeour rest. fiffeour setting	- market	- auton	esticActivation : MALSE	· 7.	
Audio Level Meter: Input/Output	N 007				

MSD Result (sequence and decode) Save: MSD result save at XML file

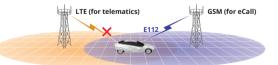
Received MSD Lists

eCall Application Testing

Some IVS have requirements for both calling and Telematics functions while driving. Figure shows the handover between base stations during driving.



Figure shows the situation when the IVS switches from a 4G network connection used by Telematics services during driving to a 2G/3G network connection for eCall functions when an accident occurs. To emulate this type of test environment, the MD8475A and eCall Tester software perform the handover and CS Fallback switching tests in combination with the eCall function test. Requires Multi-Cell Option MX703330E-061.



One-touch handover test settings save time and eliminate user worries. The following cells are supported.

	LTE	W-CDMA	GSM
LTE*	—	✓	√
W-CDMA	\checkmark	✓	\checkmark
GSM	√	✓	√

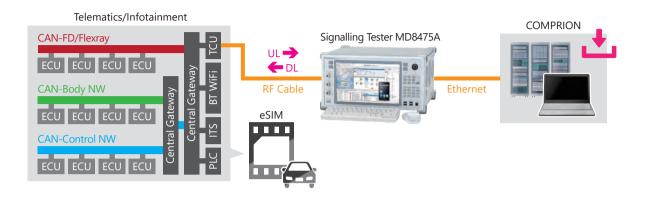
*: VoLTE not supported

These tests help to greatly improve IVS quality and reliability.

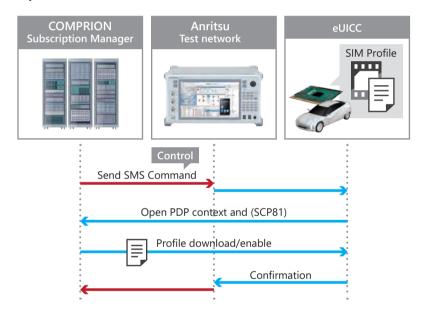
Signalling Tester MD8475A Applications

eSIM OTA Verification Solution eUICC Profile Manager Z2002A

MD8475A with COMPRION's software eUICC Profile Manager can performing eSIM (Embedded SIM) test. eSIM allows the communication protocol information on a SIM to be changed via an OTA (Over the Air) environment.



Sequence Flow



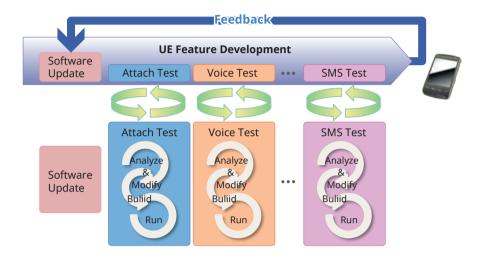
Z2002A include following Software and USB dongle 1pc made by COMPRION.

Model No.	Model name	Quantity
31000111	eUICC Profile Manager	1
31000204	Network Simulation Control Connection Package Anritsu MD8475A	
31000134	Network Simulation Control Connection	1
31000057	SMSC Simulation	I I
31000205	Anritsu MD8475A Signaling Control	
31000113	Profile Explorer	1
31000114	Profile Loader M2M	1
#3100 0171	Dongle	1

Signalling Tester MD8475A/MD8475B Automation Functions

Regression Tests Necessity

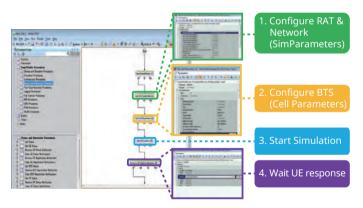
Verification of existing functions and regression testing are key elements of software update testing during UE development. Automated and repeated testing of known items to confirm the absence of new software bugs plays a major role in improving development efficiency and cutting costs.



Automated Testing with SmartStudio: SmartStudio Manager MX847503A

The SmartStudio Manager MX847503A software is for editing test sequences and running created test sequences automatically and continuously. This software automates manual testing using the SmartStudio MX847570A software. Automated, unmanned operation test improves efficiency. Additionally, Pass/Fail results can be reported along with the continuous test.

Test Sequence Editing Screen



Test Sequence Continuous Execution Screen

Constanting Consta	111	.1				
Sectorean 22 Secto	(C) ¥ Menerali (C) ¥ Menerali (C)	Campaign Bakic TextPeckapet 8 6 Run Hack Sort True Dataton Solutio	Rev1/New_Car	tpalon_1 yn_1 _2015-09-18_15.58.49 (38.49 I second)		
363, Viol (MNR Malini O), SciDwari Healin, SK, Milli Ri Malini, SK, Stellard Malini, SK, Stellard	C Ren (Segura 1)	and "10				
Making 10 Handson Making 10 Handson Jimas	a	Execution Order	Result	Test	Duration	10
Passing LD Padraction Making LD Daffwar		0	4	Service_L2W_CSF6_NOMR	511.345	1
Manual Colorest		-	4	Service_L2W_CSF8_MXWR	411.545	
Contrast Street in Street State	a new loss All	- P		Registration_C_OutOfService	411, 16	1 2

Test Sequence Continuous Execution Results Display

	Falled		
Start Stalus	2015-00-18 16 44 Failed, ran to com		
Watermark Comments Run name	Not Watermarket n/a Sample Testcase	Test Run Report	
Converse of	Cardio Internet		Passed
Criteria Evaluation		Start	2015-09-18 16:44 06: 15 seconds
Path_Criteria_Group_1	None Achieved	Status Watermark Comments	Passed, ran to completion Not Walermarked
Criteria Detail		Run name	SampleTestcase_2015-09-18_16 44 08
Path_Criteria_Group_1 / Path_Criteria_1	NOT achieved		
		Criteria Evaluation	
BasicTestPackage1.6.0_Rev1 / SampleTe	stcase	@ Path_Criteria_Group_1	All Activeved
Version Last-modified	n/a 2015-09-18 16.2 SmartStudio Pro	Criteria Detail	
Procedure Library Defaults Procedure	None	1 Path_Criteria_Group_1 / Path_Criteria_1	Acheved
eport generaled 2015-09-18 16 44 39 by M	00847503A_1_6_0	BasicTestPackage1.8.0_Rev1 / SampleTer	stcase
Conference of the second		Version Last-modified Procedure Library Defaulti Procedure	n'ii 2015-09-18 16:29:03 SmartSludio Procedures (1.13.0_1.13.0) Nove

Regression Tests Necessity

UE Operation Auto-Recording/Auto-Executing: Smartphone Control Platform MX847504A

The MX847504A software option can records Android OS smartphone operations and offers an environment for creating, editing and running UE automated control scripts. Regression and stable operation confirmation testing of UE are easy using the intuitive editing environment with pre-installed scripts and GUI.



Android[™] is a trademark of Google Inc.

Regression Tests and Test Sequences

SmartStudio Manager has various test sequences over 180. These test sequences can be used to confirm basic UE operations, such as making and answering voice calls and SMS messages, as well as measuring throughput. Users can use the AT command interface and Smartphone Control Platform MX847504A to control the UE remotely and perform continuous testing without hands-on UE operation.

Test Sequences (extract)

Category	Procedure	Comment
Registration	Attach	Testing UE and base station registration, etc.
Registration	Out of Service	resting de and base station registration, etc.
	Voice	
Voice/Packet/SMS	Packet	Basic UE tests such as voice, data, CFSB, etc.
VOICe/Packet/SIVIS	SMS over SGs	Basic de lesis such as voice, data, CFSB, etc.
	MOMR/ MTNR CSFB	
	ETWS Primary + Secondary Notification	
PWS	CMAS Concurrent Notification	Emergency message tests
	CMAS	
Cell Barred	Cell Barred	Natural restriction tosts
Cell Barred	Access Class Barred	Network restriction tests
CS Emorgonau	CS emergency	Emergency coll tests
CS Emergency	CS emergency CSFB	Emergency call tests
	Voice	
Stress Test	Handover	Basic function tests and throughput tests
	Throughput testing	
	Cell Selection/Reselection	
Mobility	Handover	Handover tests
	MOMR/MTNR SRVCC	
WLAN Offload	Untrusted non-3GPP access	WLAN Offload tests
WLAN OINOad	Trusted non-3GPP access	WLAN Official tests
	MO/ MT SMS over IMS	
IMS/RCS	MOMR: Voice/Video Call Establishment/Release	IMS/RCS tests
	RCS Registration	
	Stand-by test	
	MOMR: Talk time Test	
	MTNR: Talk time Test	
TS 09	Packet Switch Transfer Test	TS 09 power consumption tests
1505	Browsing Test	
	Streaming Content Test (Video/Audio)	
	Video Telephony Test	
	FTP Download Test	

Signalling Tester MD8475B SmartStudio Test Functions

<u>Smart Studio</u>


Nation Registration*** Connext life and constant test environment V <th>Function</th> <th>Description</th> <th>LTE</th> <th>MD8 W-CDMA*2</th> <th></th> <th>TD-SCD</th>	Function	Description	LTE	MD8 W-CDMA*2		TD-SCD
Lijd Zourier Counts class for said Lijd Zahorel every second V </td <td>neral</td> <td></td> <td></td> <td>1 .</td> <td></td> <td></td>	neral			1 .		
Throughan Counter Conductories of philing Park layer and Principlant (KD) · <						✓
Trade Display events for pach layer & anow /						✓
Report Netwins arbitrary rept: mesage when UC connected / / / / / The String Compare The prevent of String the Communication / <						√
Biological Setting Reports information to Lif actival BLS concent to EX under end X V V V The Section V	Trace		√	✓		✓
6 Action Changes Tile power of BTS during lab. Communication V	Reject	Returns arbitrary reject message when UE connected	✓	~	 ✓ 	<i>✓</i>
Text-boxes Setting Charges Tiles power of #15 Submg disk communication v <th< td=""><td>Neighbor Cell Setting</td><td>Reports information to UE about BTS adjacent to BTS under test</td><td>✓</td><td> ✓ </td><td>✓</td><td>√</td></th<>	Neighbor Cell Setting	Reports information to UE about BTS adjacent to BTS under test	✓	 ✓ 	✓	√
bb Reserved. Setting Sets BTS Perve cuppet to DFF and such as US to an PROCH NUSCH RE. -<	RF Related					
bb Reserved. Setting Sets BTS Perve cuppet to DFF and such as US to an PROCH NUSCH RE. -<	TRx Power Setting	Changes TRx power of BTS during Idle Communication	✓	✓	✓	- v
IP Montor Diplips fragmenty, fragmenty entry and power for start during lust at PISCH PLSCH, etc. -/ -/ -/ -/ IPC Setting Charges TPC (fragmenty prove Catolial attributy -/ -/ -/ -/ IPCS Setting Serial AWGN in conjunction with moment signal -/ -/ -/ -/ IPMENT Control SmartSudio perpring (parameter selection start, etc.) from external PC -/ -/ -/ IPMENT Control SmartSudio perpring (parameter selection start, etc.) from external PC -/ -/ -/ IPMENT Control SmartSudio perpring (parameter selection start) -/ -/ -/ -/ IPMENT Excluse call test of the Sagooning Vace over 11P.Vadeo over 11P. -/ -/ -/ -/ IPMENT Excluse call test of the Sagooning Vace call call wite bore test. -/ -			√	✓	✓	- v
IPC Setting Changes TPC (frammer towler control) astratury -/ -/ -/ BM Measurement Options Measures US BP power at each second -/ -/ -/ BM Measurement Options Measures US BP power at each second -/ -/ -/ -/ DPI Controls SmartStudio setting parameters from external PC -/ -/ -/ -/ DPI Controls SmartStudio setting parameters from external PC -/ -/ -/ -/ DPI Controls SmartStudio setting parameters from external PC -/ </td <td></td> <td></td> <td></td> <td></td> <td></td> <td>- ·</td>						- ·
INVEN Senda XWG Nin coogunations with normal signal v v v v Ref Measurement Options Measurement Diff process and white conditions in the condition of parameter strom external PC v <td< td=""><td></td><td></td><td></td><td></td><td></td><td></td></td<>						
IP Measures UL Spiton Vestore ULP power at each scord Vestore ULP power at each scord Ethernet Controls StartSpudio operation guaraneter solection, start etc.) from external PC V V IP DOVIDO Controls StartSpudio operation guaraneter solection, start etc.) from external PC V V VISTEVIde Executes call test for UL supporting Voles over LTE/Video over ST V V VISTEVIde Executes call test for UL supporting Voles over LTE/Video over ST V V VISTEVIde Controls StartSpudio Control at ULE V V V VISTEVIde Code Change Changes and on individe occles at starting and exectise UL supporting Voles over LTE/Video over ST V V VISTEVIde Code Change Changes and on individe occles at starting and exectise UL supporting Voles over LTE/Video over ST V V SVCCC ¹ Performs semalles switch to CS vole call during VolUE call V V V SVCCC ² Performs semalles switch to CS vole call during VolUE call V V V Call Bocking Redexel99 - during test start during volution. Test Status dur						
Stemal Control Controls SmartStudio operation (parameter selection, start, etc.) from external PC V V V CPRE Controls SmartStudio operation (parameter selection, start, etc.) from external PC V V V Product Controls SmartStudio setting parameters from oxternal PC V V V V Interpretery Callor (parameter) Secretors all test for UE supporting Yock over LEV/doe over LE V V V Interpretery Callor (parameter) Secretors all test for UE supporting Yock over LEV/doe over LE V V V Interpretery Callor (parameter) Secretors all test store all test store parameters selection test store all received during LTE V V V CSRA (CSR) Parforms calles using instatut V V V V CALL Answer/On-hook Loopback/Stobback/ Parforms calles using instatut V V V V Call Bocking (Release99) - Chancel acid and without Test SIM V V V V V Call Bocking (Release99) - Chancel acid and without Test SIM V V V V V V V V	AWGN		✓	~	-	-
Ethernet Control SmartStudio operation (parameter selection, start, etc.) from external PC ✓ <t< td=""><td>RF Measurement Options</td><td>Measures UE RF power at each second</td><td>✓</td><td>✓</td><td>✓</td><td>- </td></t<>	RF Measurement Options	Measures UE RF power at each second	✓	✓	✓	-
EPB Curricus SharafSudio setting parameters from external PC ✓	External Control					
GPB Controls ShartStudio setting parameters from external PC ✓	Ethernet	Controls SmartStudio operation (parameter selection, start, etc.) from external PC	✓	✓	✓	,
Andread Performs communications Performs communication INSTERSPICED Executes call tests for UE supporting Voice over LTE/Mode over LTE - Code Contange Control at UE - Code Contange Control at UE - Code Contage - - - Code Contage - - - Code Contage - - - - Cole Contage - - - - <tr< td=""><td></td><td></td><td></td><td></td><td></td><td>, I</td></tr<>						, I
BF EBD/DD Executes call text for UE supporting Voice over LTE/Video over LTE / Control Control System Sets emergency call and VoiTE/Video call control at LTE / BF DD/TDD, W. CDMA, CSM, TD S-CDMA Changes adde and voite CV/viseo call control at LTE / BF DD/TDD, W. CDMA, CSM, TD S-CDMA Auto switches communication method when other system voice call received during ITE / / STRUCC ¹¹ Call Auto switches communication method when other system voice call received during ITE / / STRUCC ¹¹ Performs call text time in the switch to CS voice call during VuLTE call / / / STRUCC ¹¹ Performs call text time in the switch to CS voice call during VuLTE call / / / STRUCC ¹¹ Performs call text time in the switch to CS voice call during VuLTE call / / / Coll Call Structure Call Conginating Executed call text / / / / Call Biocking Biolease99 Changese89 Changese89 Changese89 / / / Call Biocking Biolease99 Changese89 Changese89 / / / / / </td <td></td> <td>Controls smartstudio setting parameters nom external r C</td> <td></td> <td>•</td> <td></td> <td>'</td>		Controls smartstudio setting parameters nom external r C		•		'
Vol.TE/Motor Telephory Caling/Answering (Loopbex) Execute call test for UE supporting Voice over LTE // vice vice Energency Cal/Originating System Sets energency cal/or call control at 100 vice vice Code: Change Changes audio and video codecs arbitrarily and executes UE switchorer test vice vice vice CSRAC/SSR-1 And and video codecs arbitrarily and executes UE switchorer test vice vice vice CSRAC/SSR-1 And and video codecs arbitrarily and executes UE switchorer test vice vice vice VOIde Cal/Answer/On-hook (Loopback/fChabak) Performs sameless switch to CS voice call during VoIET call vice vice vice Valice Cal/Answer/On-hook (Loopback/fChabak) Performs sameless switch to CS voice call during VoIET call vice vice vice Call Biocking (Release99) s famedy Sets call conditions for Release99 for W-COMA, GSM TD SCOMA and bars all calls vice vice Call Biocking (Release99) s famedy vice vice vice vice vice Call Biocking (Release99) s famedy vice vice vice vice vice Call Biocking (Release99) s famedy						
Intergency Call/Originating System Sets emergency call, and VoltZEV/de call control at LTE V Codex Change Changes audia and video codes arbitrarialy and executes Use twicthover test V V EF DD/TOD, W. CDMA, GSM, TD SCDMA. Auto-switches communication method when other system volce call received during LTE V V V ERVECTP1 Call V V V V V Volce Call/Answer/On-hook (Loopback/Echoback) Performs loopback call test". V	TE FDD/TDD					
Intergency Call/Originating System Sets emergency call, and VoltZEV/de call control at LTE V Codex Change Changes audia and video codes arbitrarialy and executes Use twicthover test V V EF DD/TOD, W. CDMA, GSM, TD SCDMA. Auto-switches communication method when other system volce call received during LTE V V V ERVECTP1 Call V V V V V Volce Call/Answer/On-hook (Loopback/Echoback) Performs loopback call test". V	VoLTE/Video Telephony Calling/Answering (Loopback)	Executes call test for UE supporting Voice over LTE/Video over LTE	~			
Code: Change Changes audio and video codes arbitrally and executes UE switchover test V ESP07D0. VCAM, SSM TD SCMA Auto-witches communication method when other system voice call received during UE V V ESP07D0. VCAM, SSM TD SCMA Auto-witches communication method when other system voice call received during VEE V V ISSNCC1 Performs logibacture V V V Vision Call Answer/On hook (Loopbacture/Exhabed) Performs logibacture V V Call Discomplexity Sets Caller 10 rotification/motifica			✓			
FE FDD/TDD W- DVAA, GSM, TD-SCDMA Auto-switches communication method when other system voite call received during UE v						
CSFB/aCSSP*1 Auto-switches communication method when other system volce call received during ITE v		Changes addio and video codets arbitrarily and executes of switchover test	· ·			
Larbitectargen call all v v v v VCDMA GSM. TD-SCDMA Performs samiles switch to CS voice call during VoITE call v v v Voice Call/Answer/On-hoot (Loopback/Edroback) Performs and rest using headset v v v Imageancy CLIV/Ginating Performs and rest using headset v v v Calle ID Setting Sets call conditions for Belasse90 for W-CDMA GSM. TD-SCDMA and bars all calls v v Calle ID Setting Release90 <emergency< td=""> Sets call conditions for Belasse90 for W-CDMA GSM. TD-SCDMA and bars all calls v v Calle ID Complexity Commode Sets call conditions for Belasse90 for W-CDMA GSM. TD-SCDMA and bars all calls v v v VEXeption Call CARNews/On-hook (Loopback) Performs data TRs using IPv4 v v v v VEXeption Call CARNews/On-hook (Loopback) Performs data TRs using IPv4 v v v v VEXeption Call CARNews/On-hook (Loopback) Performs data TRs using IPv4 v v v v v VEXeption Call Carl Carl Carl Carl Carl Carl Carl</emergency<>	IE FUUTIUU, W-CUIVIA, GSIVI, TU-SCUIVIA					
Image: Control	CSEB/eCSEB*3		 ✓ 	 ✓ 	 ✓ 	,
CDMA. GSM. TD.SCDMA Performs loopback (Call test" · Voice Gui/Answer/On-hook (Apadest) Performs call test using headset · · Emergency CLI Chroningiang Performs call test using headset · · · Call Encing (Release99) - Gamed) Sets Call conditions for Release99 for W-CDMA, GSM, TD-SCDM and bars all calls · · · Call Blocking (Release99) - Gamed) Sets call conditions for Release99 for W-CDMA, GSM, TD-SCDM and bars all calls · · · VCDMA, ID-SCDMA Performs loopback (Call test" · · · · VCDMA, ID-SCDMA Performs loopback (Call test" · · · · · VCDMA, ID-SCDMA Performs loopback (Call test" ·						
VCDMA, SSM. TD-SCDMA V V Voice Call/Answer/On-hook (oppack/Choback) Performs loopback (all test" V V Finengency.Clin(Citylinating Performs call test using headset V V Emergency.Clin(Citylinating Sets Call conditions for Release99 for W-CDMA, CSM, TD-SCDMA and bars all calls V V Call Biocing (Release99) - Emergency-> Sets call conditions for Release99 for W-CDMA, CSM, TD-SCDMA and bars all calls V V VCDMA, TD-SCDMA Performs loopback call test* V V V VEXMA, TD-SCDMA Performs data TRv using IPM V V V VEXMA, TD-SCDMA Performs data TRv using IPM V V V Value for time/cityline Performs data TRv using IPM V V V Value for time/cityline Performs data TRv using IPM V V V Value for time/cityline Performs data TRv using IPM V V V V Value for time/cityline Performs data TRv using IPM V V V V Vala Tafic functions Performs black C	SRVCC*3	Performs seamless switch to CS voice call during VoLTE call	~	✓	✓	-
Voice Gal/Answer/On-hook (Loopback/Eichback) Performs inopback call test "** *						
Voice Cali/Answer/On-hook (Handset) Performs califiest using headset V V Emergency Califiest Sets Califies 10 notification/non-notification/notification disable/public phone/ international califiesces9) - Barred> Sets Califies 10 notification/non-notification/notification disable/public phone/ international califiesces9) - Barred> V V Califiest Calif		Performs loophack call test*4		1	1	
Immergency Call/Originating Performs emergency call test with and without Test SIM V V Caller ID Setting Sets Caller ID notification/origination disable/upublic phone/ international call answer V V Call Blocking (Release99) - Emergency> Sets call conditions for Release99 for W-CDMA, GSM, TD-SCDMA and bars all calls V V VCMA, TD-SCDMA Sets call conditions for Release99 for W-CDMA, GSM, TD-SCDMA and bars all calls V V VCMA, TD-SCDMA Performs loopback call test** V V V V4 Packet Test Performs loopback call test** V V V V4 Packet Test Performs data TRx using IPv6 V V V V V4 Packet Test Performs loopback call test** V <td></td> <td></td> <td></td> <td></td> <td></td> <td></td>						
Caller ID Setting Set Scaller ID notification/notification/notification V V Call Blocking (Release9) < Samed> Set scall conditions for Release99 for W-CDMA, GSM, TD-SCDMA and bars all calls V V Call Blocking (Release9) < Emergency> except emergency calls V V VCOMA, TD-SCDMA Performs toopback call test* V V VVdeophone Call/Answer/Dn-hook (Loopback) Performs toopback call test* V V VVdeophone Call/Answer/Dn-hook (Loopback) Performs toopback call test* V V VVdeophone Call/Answer/Dn-hook (Loopback) Performs data TRx using IPv6 V V V VVe Packet Test Performs data TRx using IPv6 V V V - Ve Packet Test Performs data TRx using IPv6 V V - Pack Testexv2bior/Dormant Test Releases RRC Connectron to implement single rebarrons inple rebarrons uningle rebarrons inple rebarrons to implement single rebarrons inplement system with automated V V - StSO/MIMO Packet US StoO Tions Call and test turing Packet data communications V V - StSO/MIMO Packet US StoD Disconnect Performs DL2CC carrier application tests V V - <td></td> <td></td> <td></td> <td></td> <td></td> <td></td>						
Latien D-Setting international call answer v v Call Blocking (Release99) < Sared> Sets call conditions for Release99 for W-CDMA, GSM, TD-SCDMA and bars all calls v v Call Blocking (Release99) < Emergency	Emergency Call/Originating	Performs emergency call test with and without Test SIM		✓	✓	, I
Latien D-Setting international call answer v v Call Blocking (Release99) < Sared> Sets call conditions for Release99 for W-CDMA, GSM, TD-SCDMA and bars all calls v v Call Blocking (Release99) < Emergency		Sets Caller ID notification/non-notification/notification disabled/public phone/				, I
[all Blocking (Release9) + clamed> Sets call conditions for Release99 for W-CDMA, GSM, TD-SCDMA and bars all calls ✓ ✓ [all Blocking (Release9) + Clamegency> Sets call conditions for Release99 for W-CDMA, GSM, TD-SCDMA and bars all calls ✓ ✓ [Videophone Call/Answer/On-hook (Loopback) Performs toopback call test** ✓ ✓ [Videophone Call/Answer/On-hook (Loopback) Performs toopback call test** ✓ ✓ [Videophone Call/Answer/On-hook (Loopback) Performs data TRx using IPv6 ✓ ✓ ✓ [Videophone Call/Answer/On-hook (Loopback) Performs data TRx using IPv6 ✓ ✓ ✓ ✓ [Videophone Call/Answer/On-hook (Loopback) Performs data TRx using IPv6 ✓	Caller ID Setting			~	· ·	'
Sets call conditions for Release99 for W-CDMA GSM, TD-SCDMA and bars all calls V V Coll Blocking (Release99) < Emergency calls	Call Blocking (Release99) < Barred >			 ✓ 	~	, I.I.
Lah Bocknij (kelekesor) CEIntriget(y) except emergency calls v v Velophone Call/Answer/On-hook (Loopback) Performs loopback call test** v v v Velophone Call/Answer/On-hook (Loopback) Performs loopback call test** v	can bioching (neleasess) (barrea)					
VicDNA, Do SCDMA Viceophone Call.Answer(n) - hook (Loopback) Performs loopback call test** V viceophone Call.Answer(n) - hook (Loopback) Performs data Tix using IIV4 V V V Viceophone Call.Answer(n) - hook (Loopback) Performs data Tix using IIV4 V V V V Viceophone Call.Answer(n) - hook (Loopback) Performs data Tix using IIV4 V<	Call Blocking (Release99) < Emergency>			✓	✓	· ·
Videophone Call/Answer/On-hook (Loopback) Performs loopback call test**		except emergency caus				
sete Data Communications V V V V PVA Packet Test Performs data Tix using IPV6 V V V PVA Packet Test Reforms data Tix using IPV6 V V V PVA Packet Test Releases RRC Connection while greasening PDP Context V V V V Acket Preservation/Dormant Test Releases RRC Connection while greasening PDP Context V				_		
PAP A Packet Test Performs data TRx using IPV4 ✓		Performs loopback call test*4		✓		· ·
Prof. Bracket Test Performs data TRx using IPV6 ✓ <td< td=""><td>ket Data Communications</td><td></td><td></td><td></td><td></td><td></td></td<>	ket Data Communications					
Prof Packet Test Performs data TRx using IPV6 ✓	Pv4 Packet Test	Performs data TRx using IPv4	✓	 ✓ 	✓	
Packet Preservation/Dormant Test Releases RRC Connection while preserving PPD Context ✓			1	1	1	, I
Wultiple PDP Context/PDN Connect Connects multiple PDN and performs multission packet data test. / / - State Change Changes state from BTS during packet data communications / / / - Data Taffic Functions Uses built-in packet generator to implement simple measurement system with automated with automated high-reproducibility data throughput test /						
State Change Change state from BTS during packet data communications ·						<u> </u>
Uses built-in packet generator to implement simple measurement system with automated high-reproducibility data throughput test ✓ ✓ TE FDD/TDD SISO/MIMO Packet Calling/Answering Connects server and performs application tests ✓ ✓ SISO/MIMO Packet DE Side Disconnect Connects carrier application tests ✓ ✓ DL2CC Carrier Aggregation Performs DL3CC carrier application tests ✓ ✓ DL4CC Carrier Aggregation Performs DL3CC carrier application tests ✓ ✓ DL4CC Carrier Aggregation Performs DL3CC carrier application tests ✓ ✓ DL4CC Carrier Aggregation Performs DL3CC carrier application tests ✓ ✓ DL4CC Carrier Aggregation Performs DL3CC carrier application tests ✓ ✓ VLCDCA/HSPA/HSPA Evolution Packet Calling/Answering V ✓ ✓ VCDMA/HSPA/HSPA Evolution Packet WE Side Disconnect Performs DL3CC carrier application tests ✓ ✓ VPP Packet UE Side Disconnect Performs DL2CC carrier application tests ✓ ✓ ✓ PPP Packet UE Side Disconnect Performs DL3CC carrier application tests ✓ ✓ ✓ PPP Packet UE Side Disconnect Perfor					-	-
Partial mains Functions high-reproducibility data throughput test v v v StSO/MIMO Packet Calling/Answering	itate Change	Changes state from BTS during packet data communications	✓	✓	-	· ·
Partial mains Functions high-reproducibility data throughput test v v v StSO/MIMO Packet Calling/Answering		Uses built-in packet generator to implement simple measurement system with automated				,
TF EDD/DD V V SISO/MIMO Packet UE Side Disconnect Connects server and performs application test using packet data communications V V SISO/MIMO Packet Network Side Disconnect Performs DL2CC carrier application tests V V DL2CC Carrier Aggregation Performs DL3CC carrier application tests V V DL3CC Carrier Aggregation Performs DL4CC carrier application tests V V DL3CC Carrier Aggregation Performs DL4CC carrier application tests V V DL4CC Carrier Aggregation Performs DL4CC carrier application tests V V DL3CC Carrier Aggregation Performs DL4CC carrier application tests V V VEDMA Performs DL4CC carrier application tests V* V VCDMA/HSPA/HSPA Evolution Packet UE Side Disconnect Connects server and performs application test using packet data communications V V W-CDMA/HSPA/HSPA Evolution Packet UE Side Disconnect Performs DL2CC carrier application tests V V PPP Packet Network Side Disconnect Performs DL2CC carrier application tests V V V PPP Packet UE Side Disconnect Performs DL2CC carrier application tests V V	P Data Trame Functions		V 1	~	· ·	'
SISO/MIMO Packet Calling/Answering Connects server and performs application test using packet data communications / SISO/MIMO Packet UE Side Disconnect Performs DL2CC carrier application tests / DL2CC Carrier Aggregation Performs DL3CC carrier application tests / DL2CC Carrier Aggregation Performs DL3CC carrier application tests / DL2CC Carrier Aggregation Performs DL4CC carrier application tests / DL2CC Carrier Aggregation Performs DL4CC carrier application tests / DL2CC Carrier Aggregation Performs DL4CC carrier application tests / DL2CC Carrier Aggregation Performs DL2CC carrier application tests / VL2CC Carrier Aggregation Performs DL3CC carrier application tests / VDMA/HSPA/HSPA Evolution Packet Calling/Answering / / W-CDMA/HSPA/HSPA Evolution Packet Agregation Performs DL2CC carrier application test using packet data communications / W-CDMA/HSPA/HSPA Evolution Packet Network Side Disconnect Performs DL2CC carrier application tests / / W-CDMA/HSPA/HSPA Evolution Packet Calling/Answering Performs DL2CC carrier application tests / / PPP Packet UE Side Disconnect Performs DL2CC carrier application tests						-
SISO/MIMO Packet UE Side Disconnect Connects server and performs application test using packet data communications ✓ ✓ SISO/MIMO Packet Network Side Disconnect Performs DL2CC carrier application tests ✓ ✓ DL2CC Carrier Aggregation Performs DL3CC carrier application tests ✓ ✓ ✓ DL4CC Carrier Aggregation Performs DL3CC carrier application tests ✓ ✓ ✓ DL4CC Carrier Aggregation Performs DL3CC carrier application tests ✓ ✓ ✓ DL4CC Carrier Aggregation Performs DL3CC carrier application tests ✓ ✓ ✓ V-CDMA/HSPA/HSPA Evolution Packet Calling/Answering ✓ ✓ ✓ ✓ ✓ W-CDMA/HSPA/HSPA Evolution Packet Network Side Disconnect Performs DL2CC carrier application tests ✓ ✓ ✓ ✓ PPP Packet UE Side Disconnect Performs DL2CC carrier application tests ✓ </td <td></td> <td></td> <td></td> <td></td> <td></td> <td>_</td>						_
SISO/MIMO Packet Network Side Disconnect Performs DL2CC carrier application tests ✓ D12CC Carrier Aggregation Performs DL2CC carrier application tests ✓ D12CC Carrier Aggregation Performs DL2CC carrier application tests ✓ D12CC Carrier Aggregation Performs DL2CC carrier application tests ✓ D12CC Carrier Aggregation Performs DL2CC carrier application tests ✓ D12CC Carrier Aggregation Performs DL2CC carrier application tests ✓ D12CC Carrier Aggregation Performs DL2CC carrier application tests ✓ VL2CC Carrier Aggregation Performs DL2CC carrier application tests ✓ VL2CC Carrier Aggregation Performs DL2CC carrier application tests ✓ VL2CC Carrier Aggregation Performs DL2CC carrier application tests ✓ VCDMA/HSPA/HSPA Evolution Packet UE Side Disconnect Connects server and performs application test using packet data communications ✓ PPP Packet Calling Performs DL2CC carrier application tests ✓ ✓ PPP Packet UE Side Disconnect Performs DL2CC carrier application tests ✓ ✓ SM Source ✓ ✓ ✓ ✓ GPRS/EGPRS Packet UE Side Disconnect <						
DL2CC Carrier Aggregation Performs DL3CC carrier application tests ✓ DL3CC Carrier Aggregation Performs DL4CC carrier application tests ✓ DL4CC Carrier Aggregation Performs DL4CC carrier application tests ✓ DL4CC Carrier Aggregation Performs DL4CC carrier application tests ✓ DL5CC Carrier Aggregation Performs DL4CC carrier application tests ✓ DL4CC Carrier Aggregation Performs DL2CC carrier application tests ✓ VLCDCA/HSPA/HSPA Evolution Packet Calling/Answering ✓ ✓ W-CDMA/HSPA/HSPA Evolution Packet VE lside Disconnect Connects server and performs application test using packet data communications ✓ PPP Packet LB Side Disconnect Performs DL3CC carrier application tests ✓ ✓ PPP Packet UE Side Disconnect Performs DL3CC carrier application tests ✓ ✓ PPP Packet UE Side Disconnect Performs DL3CC carrier application tests ✓ ✓ PPP Packet UE Side Disconnect Performs UL2CC carrier application tests ✓ ✓ SM GPRS/EGPRS Packet Calling/Answering GPRS/EGPRS Packet LB Side Disconnect ✓ ✓ D-SCDMA/HSPA** Packet Calling/Answering Connects server and performs application test using p		Connects server and performs application test using packet data communications				
DL2CC Carrier Aggregation Performs DL3CC carrier application tests ✓ DL3CC Carrier Aggregation Performs DL4CC carrier application tests ✓ DL4CC Carrier Aggregation Performs DL4CC carrier application tests ✓ DL4CC Carrier Aggregation Performs DL4CC carrier application tests ✓ DL5CC Carrier Aggregation Performs DL4CC carrier application tests ✓ DL4CC Carrier Aggregation Performs DL2CC carrier application tests ✓ VLCDCA/HSPA/HSPA Evolution Packet Calling/Answering ✓ ✓ W-CDMA/HSPA/HSPA Evolution Packet VE lside Disconnect Connects server and performs application test using packet data communications ✓ PPP Packet LB Side Disconnect Performs DL3CC carrier application tests ✓ ✓ PPP Packet UE Side Disconnect Performs DL3CC carrier application tests ✓ ✓ PPP Packet UE Side Disconnect Performs DL3CC carrier application tests ✓ ✓ PPP Packet UE Side Disconnect Performs UL2CC carrier application tests ✓ ✓ SM GPRS/EGPRS Packet Calling/Answering GPRS/EGPRS Packet LB Side Disconnect ✓ ✓ D-SCDMA/HSPA** Packet Calling/Answering Connects server and performs application test using p	SISO/MIMO Packet Network Side Disconnect		✓			
DL3CC Carrier Aggregation Performs DL3CC carrier application tests ✓ DL4CC Carrier Aggregation Performs DL4CC carrier application tests ✓ DL5CC Carrier Aggregation Performs DL5CC carrier application tests ✓ UL2CC Carrier Aggregation Performs DL5CC carrier application tests ✓ ✓ VCDMA/HSPA/TSPA Evolution Packet Calling/Answering ✓ ✓ ✓ W-CDMA/HSPA/HSPA Evolution Packet Calling/Answering ✓ ✓ ✓ W-CDMA/HSPA/HSPA Evolution Packet Calling/Answering Connects server and performs application test using packet data communications ✓ ✓ W-CDMA/HSPA/HSPA Evolution Packet Network Side Disconnect Connects server and performs application tests ✓ ✓ PPP Packet Calling Performs UL2CC carrier application tests ✓ ✓ ✓ PPP Packet UE Side Disconnect Performs UL2CC carrier application tests ✓ ✓ PPP Packet Lalling/Answering GPRS/EGPRS Packet Calling/Answering ✓ ✓ GPRS/EGPRS Packet UE Side Disconnect Performs UL2CC carrier application test using packet data communications ✓ ✓ SM GPRS/EGPRS Packet Calling/Answering Connects server and performs application test using packet data com		Performs DL2CC carrier application tests	✓			
DL4CC Carrier Aggregation Performs DL4CC carrier application tests ✓ DL5CC Carrier Aggregation Performs DL5CC carrier application tests ✓ DL5CC Carrier Aggregation Performs DL2CC carrier application tests ✓ FDD/TDD Joint Operation Performs FDD and TDD Joint Operation tests ✓*** V-CDMA/HSPA/HSPA Evolution Packet Calling/Answering ✓ ✓ W-CDMA/HSPA/HSPA Evolution Packet UE Side Disconnect Connects server and performs application test using packet data communications ✓ PPP Packet Calling Performs DL2CC carrier application tests ✓ ✓ PPP Packet Calling Performs DL2CC carrier application tests ✓ ✓ PPP Packet UE Side Disconnect Performs DL2CC carrier application tests ✓ ✓ PPP Packet Network Side Disconnect Performs UL2CC carrier application tests ✓ ✓ GPRS/EGPRS Packet Calling/Answering Connects server and performs application test using packet data communications ✓ ✓ D-SCDMA/HSPA/HSPA Packet UE Side Disconnect Connects server and performs application test using packet data communications ✓ ✓ Dr-SCDMA/HSPA** Packet UE Side Disconnect Connects server and performs application test using packet data communications ✓						
DLSCC Carrier Aggregation Performs DLSCC carrier application tests ✓ UL2CC Carrier Aggregation Performs UL2C carrier application tests ✓*5 FDD/TDD Joint Operation Performs FDD and TDD Joint Operation tests ✓*6 V-CDMA/HSPA/HSPA Evolution Packet Calling/Answering ✓ ✓ W-CDMA/HSPA/HSPA Evolution Packet UE Side Disconnect Connects server and performs application test using packet data communications ✓ PPP Packet Calling Performs DL2CC carrier application tests ✓ ✓ PPP Packet Calling Performs DL2CC carrier application tests ✓ ✓ PPP Packet UE Side Disconnect Performs DL2CC carrier application tests ✓ ✓ PPP Packet UE Side Disconnect Performs DL2CC carrier application tests ✓ ✓ GPRS/EGPRS Packet UE Side Disconnect Performs UL2CC carrier application test using packet data communications ✓ ✓ GPRS/EGPRS Packet UE Side Disconnect Connects server and performs application test using packet data communications ✓ ✓ TD-SCDMA/HSPA** Packet Calling/Answering Connects server and performs application test using packet data communications ✓ ✓ TD-SCDMA/HSPA** Packet UE Side Disconnect Connects server and performs application test usi						
UL2CC carrier Agpregation Performs UL2CC carrier application tests ✓*5 FDD/TDD Joint Operation Performs FDD and TDD Joint Operation test ✓*6 ✓ W-CDMA/HSPA/HSPA Evolution Packet Calling/Answering Connects server and performs application test using packet data communications ✓ ✓ W-CDMA/HSPA/HSPA Evolution Packet IVE Side Disconnect Performs DL2CC carrier application tests ✓ ✓ ✓ PPP Packet Calling Performs DL3CC carrier application tests ✓ ✓ ✓ ✓ PPP Packet UE Side Disconnect Performs DL3CC carrier application tests ✓ <td></td> <td></td> <td></td> <td></td> <td></td> <td></td>						
UL2CC carrier application tests ✓*5 FDD/TDD Joint Operation Performs FDD and TDD Joint Operation test ✓*6 W-CDMA/HSPA/HSPA Evolution Packet Calling/Answering ✓ ✓ W-CDMA/HSPA/HSPA Evolution Packet UE Side Disconnect ✓ ✓ PPP Packet Calling Performs DL2CC carrier application test using packet data communications ✓ ✓ PPP Packet Calling Performs DL2CC carrier application tests ✓ ✓ ✓ PPP Packet UE Side Disconnect Performs DL3CC carrier application tests ✓ ✓ ✓ PPP Packet UE Side Disconnect Performs UL2CC carrier application tests ✓ ✓ ✓ SM Connects server and performs application tests ✓ <td< td=""><td></td><td>Performs DL5CC carrier application tests</td><td></td><td></td><td></td><td></td></td<>		Performs DL5CC carrier application tests				
FDD/TDD Joint Operation Performs FDD and TDD Joint Operation test ✓*6 ✓ W-CDMA W-CDMA/HSPA/HSPA Evolution Packet Calling/Answering ✓ ✓ ✓ W-CDMA/HSPA/HSPA Evolution Packet UE Side Disconnect Connects server and performs application test using packet data communications ✓ ✓ ✓ W-CDMA/HSPA/HSPA Evolution Packet Network Side Disconnect Performs DL2CC carrier application tests ✓		Performs UL2CC carrier application tests	✓*5			
W-CDMA Vertice of the control of th			√*6			
W-CDMA/HSPA/HSPA Evolution Packet Calling/Answering / / W-CDMA/HSPA/HSPA Evolution Packet UE Side Disconnect Connects server and performs application test using packet data communications / W-CDMA/HSPA/HSPA Evolution Packet UE Side Disconnect Performs DL2CC carrier application tests / PPP Packet Calling Performs DL2CC carrier application tests / PPP Packet VE Side Disconnect Performs UL2CC carrier application tests / PPP Packet Network Side Disconnect Performs UL2CC carrier application tests / GPRS/EGPRS Packet Calling/Answering Connects server and performs application test using packet data communications / GPRS/EGPRS Packet Calling/Answering Connects server and performs application test using packet data communications / D-SCDMA/HSPA* ⁷ Packet Calling/Answering Connects server and performs application test using packet data communications / TD-SCDMA/HSPA* ⁷ Packet UE Side Disconnect Connects server and performs application test using packet data communications / / TD-SCDMA/HSPA* ⁷ Packet Calling/Answering Connects server and performs application test using packet data communications / / TD-SCDMA/HSPA* ⁷ Packet UE Side Disconnect Connects server and performs application test using packet data communications / /<	FDD/TDD Joint Operation					
W-CDMA/HSPA/HSPA Evolution Packet UE Side Disconnect Connects server and performs application test using packet data communications ✓ ✓ ✓ W-CDMA/HSPA/HSPA Evolution Packet Network Side Disconnect Performs DL2CC carrier application tests ✓ <td></td> <td></td> <td></td> <td></td> <td></td> <td></td>						
W-CDMA/HSPA/HSPA Evolution Packet Network Side Disconnect Performs DL2CC carrier application tests ✓ PPP Packet UE Side Disconnect Performs DL2CC carrier application tests ✓ ✓ PPP Packet UE Side Disconnect Performs DL2CC carrier application tests ✓ ✓ GPRS/EGPRS Packet Calling/Answering ✓ ✓ ✓ GPRS/EGPRS Packet Calling/Answering ✓ ✓ ✓ GPRS/EGPRS Packet VE Side Disconnect Connects server and performs application test using packet data communications ✓ ✓ D-SCDMA TD-SCDMA/HSPA** Packet Calling/Answering ✓ ✓ ✓ TD-SCDMA/HSPA** Packet UE Side Disconnect Connects server and performs application test using packet data communications ✓ ✓ ✓ Saging TD-SCDMA/HSPA** Packet UE Side Disconnect Connects server and performs application test using packet data communications ✓ ✓ ✓ Stassage Sending Performs ETWS message send test during Idle or Communication state ✓ ✓ ✓ ✓ MAS Message Sending Performs CMAS message send test during Idle or Communication state ✓ ✓ ✓ ✓ MAS Message Sending Performs CMS message send test during Idle or Co	V-CDMA					
PPP Packet Calling Performs DL2CC carrier application tests ✓ PPP Packet UE Side Disconnect Performs DL3CC carrier application tests ✓ PPP Packet Network Side Disconnect Performs UL2CC carrier application tests ✓ SM	V-CDMA W-CDMA/HSPA/HSPA Evolution Packet Calling/Answering			✓		
PPP Packet UE Side Disconnect Performs DL3CC carrier application tests ✓ PPP Packet UE Side Disconnect Performs UL2CC carrier application tests ✓ GPRS/EGPRS Packet Calling/Answering GPRS/EGPRS Packet UE Side Disconnect ✓ ✓ GPRS/EGPRS Packet UE Side Disconnect Connects server and performs application test using packet data communications ✓ ✓ D-SCDMA/HSPA*7 Packet UE Side Disconnect Connects server and performs application test using packet data communications ✓ ✓ TD-SCDMA/HSPA*7 Packet UE Side Disconnect Connects server and performs application test using packet data communications ✓ ✓ TD-SCDMA/HSPA*7 Packet UE Side Disconnect Connects server and performs application test using packet data communications ✓ ✓ TD-SCDMA/HSPA*7 Packet UE Side Disconnect Connects server and performs application test using packet data communications ✓ ✓ Saging TWS Message Sending Performs ETWS message send test during Idle or Communication state ✓ ✓ ✓ SMA Message Sending Performs CBAS message send test during Idle or Communication state ✓ ✓ ✓ ✓ SMS Message Sending Performs CBS message send test during Idle or Communication state ✓ ✓ ✓ ✓	V-CDMA W-CDMA/HSPA/HSPA Evolution Packet Calling/Answering W-CDMA/HSPA/HSPA Evolution Packet UE Side Disconnect	Connects server and performs application test using packet data communications				
PPP Packet UE Side Disconnect Performs DL3CC carrier application tests ✓ PPP Packet UE Side Disconnect Performs UL2CC carrier application tests ✓ ✓ SM	V-CDMA W-CDMA/HSPA/HSPA Evolution Packet Calling/Answering W-CDMA/HSPA/HSPA Evolution Packet UE Side Disconnect	Connects server and performs application test using packet data communications		✓		
PPP Packet Network Side Disconnect Performs UL2CC carrier application tests ✓ ✓ GPR5/EGPRS Packet Calling/Answering GPR5/EGPRS Packet UE Side Disconnect Connects server and performs application test using packet data communications ✓ ✓ D-SCDMA/HSPA*7 Packet Network Side Disconnect Connects server and performs application test using packet data communications ✓ ✓ TD-SCDMA/HSPA*7 Packet QE Disconnect Connects server and performs application test using packet data communications ✓ ✓ TD-SCDMA/HSPA*7 Packet UE Side Disconnect Connects server and performs application test using packet data communications ✓ ✓ Saging Performs ETWS message send test during Idle or Communication state ✓ ✓ ✓ TWS Message Sending Performs CMAS message send test during Idle or Communication state ✓ ✓ ✓ SB Message Sending Performs CMS message send test during Idle or Communication state ✓ ✓ ✓ MAS Message Sending Performs SMS (7 bit-ASCII, Unicode, Binary) test using PS and CS networks*4 ✓ ✓ ✓ MS Nessage Sending/Receiving Performs SMS send/receive test via IMS server ✓ ✓ ✓ ✓	V-CDMA W-CDMA/HSPA/HSPA Evolution Packet Calling/Answering W-CDMA/HSPA/HSPA Evolution Packet UE Side Disconnect W-CDMA/HSPA/HSPA Evolution Packet Network Side Disconnect					
SM GPRS/EGPRS Packet Calling/Answering ✓ GPRS/EGPRS Packet UE Side Disconnect Connects server and performs application test using packet data communications ✓ GPRS/EGPRS Packet Network Side Disconnect ✓ ✓ TD-SCDMA/HSPA* ⁷ Packet Calling/Answering ✓ ✓ TD-SCDMA/HSPA* ⁷ Packet UE Side Disconnect Connects server and performs application test using packet data communications ✓ ✓ TD-SCDMA/HSPA* ⁷ Packet UE Side Disconnect Connects server and performs application test using packet data communications ✓ ✓ Saging ✓ ✓ ✓ ✓ ✓ TWS Message Sending Performs ETWS message send test during Idle or Communication state ✓ ✓ ✓ – SB Message Sending Performs CMAS message send test during Idle or Communication state ✓ ✓ – – ISS Message Sending Performs CMS message send test during Idle or Communication state ✓ ✓ – – ISS Message Sending Performs CMS message send test during Idle or Communication state ✓ ✓ ✓ – – ISS Message Sending Performs SMS (7 bit-ASCII, Unicode, Binary) test using PS and CS networks ^{*4}	V-CDMA W-CDMA/HSPA/HSPA Evolution Packet Calling/Answering W-CDMA/HSPA/HSPA Evolution Packet UE Side Disconnect W-CDMA/HSPA/HSPA Evolution Packet Network Side Disconnect PPP Packet Calling	Performs DL2CC carrier application tests		~		
GPRS/EGPRS Packet Calling/Answering ✓ GPRS/EGPRS Packet UE Side Disconnect Connects server and performs application test using packet data communications GPRS/EGPRS Packet Network Side Disconnect ✓ D-SCDMA ✓ TD-SCDMA/HSPA*7 Packet Calling/Answering ✓ TD-SCDMA/HSPA*7 Packet UE Side Disconnect Connects server and performs application test using packet data communications TD-SCDMA/HSPA*7 Packet UE Side Disconnect Connects server and performs application test using packet data communications TD-SCDMA/HSPA*7 Packet Network Side Disconnect Connects server and performs application test using packet data communications TWS Message Sending Performs ETWS message send test during Idle or Communication state ✓ ✓ MAS Message Sending Performs CMAS message send test during Idle or Communication state ✓ ✓ St Message Sending Performs CMS message send test during Idle or Communication state ✓ ✓ MS Message Sending Performs SMS (7 bit-ASCII, Unicode, Binary) test using PS and CS networks*4 ✓ ✓ MS over IMS Test Performs SMS send/receive test via IMS server ✓ ✓ ✓	V-CDMA W-CDMA/HSPA/HSPA Evolution Packet Calling/Answering W-CDMA/HSPA/HSPA Evolution Packet Calling/Answering W-CDMA/HSPA/HSPA Evolution Packet UE Side Disconnect PPP Packet Calling PPP Packet UE Side Disconnect	Performs DL2CC carrier application tests Performs DL3CC carrier application tests		✓ ✓		
GPRS/EGPRS Packet UE Side Disconnect Connects server and performs application test using packet data communications ✓ ✓ D-SCDMA TD-SCDMA/HSPA*7 Packet Calling/Answering ✓ ✓ ✓ TD-SCDMA/HSPA*7 Packet UE Side Disconnect Connects server and performs application test using packet data communications ✓ ✓ ✓ Stopping Connects server and performs application test using packet data communications ✓ ✓ ✓ ✓ Stopping Connects server and performs application test using packet data communications ✓	V-CDMA W-CDMA/HSPA/HSPA Evolution Packet Calling/Answering W-CDMA/HSPA/HSPA Evolution Packet UE Side Disconnect W-CDMA/HSPA/HSPA Evolution Packet Network Side Disconnect PPP Packet Calling PPP Packet UE Side Disconnect PPP Packet Network Side Disconnect	Performs DL2CC carrier application tests Performs DL3CC carrier application tests		✓ ✓		
GPRS/EGPRS Packet UE Side Disconnect Connects server and performs application test using packet data communications ✓ ✓ D-SCDMA TD-SCDMA/HSPA*7 Packet Calling/Answering ✓ ✓ ✓ TD-SCDMA/HSPA*7 Packet UE Side Disconnect Connects server and performs application test using packet data communications ✓ ✓ ✓ Stopping Connects server and performs application test using packet data communications ✓ ✓ ✓ ✓ Stopping Connects server and performs application test using packet data communications ✓	V-CDMA W-CDMA/HSPA/HSPA Evolution Packet Calling/Answering W-CDMA/HSPA/HSPA Evolution Packet UE Side Disconnect W-CDMA/HSPA/HSPA Evolution Packet Network Side Disconnect PPP Packet Calling PPP Packet UE Side Disconnect PPP Packet Network Side Disconnect	Performs DL2CC carrier application tests Performs DL3CC carrier application tests		✓ ✓		
GPRS/EGPRS Packet Network Side Disconnect ✓ D-SCDMA/HSPA*7 Packet Calling/Answering TD-SCDMA/HSPA*7 Packet UE Side Disconnect Connects server and performs application test using packet data communications ✓ ✓ TD-SCDMA/HSPA*7 Packet UE Side Disconnect Connects server and performs application test using packet data communications ✓ ✓ ✓ saging Performs ETWS message send test during Idle or Communication state ✓ ✓ ✓ – TMAS Message Sending Performs CMAS message send test during Idle or Communication state ✓ ✓ ✓ – Stassage Sending Performs CMAS message send test during Idle or Communication state ✓ ✓ – – MAS Message Sending Performs CMS message send test during Idle or Communication state ✓ ✓ – – MSS Message Sending/Receiving Performs SMS (7 bit-ASCII, Unicode, Binary) test using PS and CS networks*4 ✓ ✓ ✓ ✓ ✓ ✓ MS over IMS Test Performs SMS send/receive test via IMS server ✓ ✓ – – – – – –	V-CDMA W-CDMA/HSPA/HSPA Evolution Packet Calling/Answering W-CDMA/HSPA/HSPA Evolution Packet UE Side Disconnect W-CDMA/HSPA/HSPA Evolution Packet Network Side Disconnect PPP Packet Calling PPP Packet UE Side Disconnect PPP Packet Network Side Disconnect SSM	Performs DL2CC carrier application tests Performs DL3CC carrier application tests		✓ ✓		
D-SCDMA TD-SCDMA/HSPA*7 Packet Calling/Answering TD-SCDMA/HSPA*7 Packet UE Side Disconnect Connects server and performs application test using packet data communications TD-SCDMA/HSPA*7 Packet Network Side Disconnect Connects server and performs application test using packet data communications saging Performs ETWS message send test during Idle or Communication state ✓ ✓ TWS Message Sending Performs CMAS message send test during Idle or Communication state ✓ ✓ SB Message Sending Performs CBS message send test during Idle or Communication state ✓ ✓ – MS Message Sending Performs CBS message send test during Idle or Communication state ✓ ✓ ✓ – MS Message Sending Performs SMS (7 bit-ASCII, Unicode, Binary) test using PS and CS networks*4 ✓ ✓ ✓ ✓ MS over IMS Test Performs SMS send/receive test via IMS server ✓ ✓ – –	V-CDMA W-CDMA/HSPA/HSPA Evolution Packet Calling/Answering W-CDMA/HSPA/HSPA Evolution Packet UE Side Disconnect W-CDMA/HSPA/HSPA Evolution Packet Network Side Disconnect PPP Packet Calling PPP Packet UE Side Disconnect PPP Packet Network Side Disconnect SM GPRS/EGPRS Packet Calling/Answering	Performs DL2CC carrier application tests Performs DL3CC carrier application tests Performs UL2CC carrier application tests		✓ ✓		
TD-SCDMA/HSPA*7 Packet Calling/Answering Image: Connects server and performs application test using packet data communications TD-SCDMA/HSPA*7 Packet UE Side Disconnect Connects server and performs application test using packet data communications TD-SCDMA/HSPA*7 Packet UE Side Disconnect Connects server and performs application test using packet data communications TD-SCDMA/HSPA*7 Packet UE Side Disconnect Connects server and performs application test using packet data communications Saging Performs ETWS message send test during Idle or Communication state Image: Communication state TWS Message Sending Performs CMAS message send test during Idle or Communication state Image: Communication state BS Message Sending Performs CBS message send test during Idle or Communication state Image: Communication state MS Message Sending Performs CBS message send test during Idle or Communication state Image: Communication state MS Message Sending/Receiving Performs SMS (7 bit-ASCII, Unicode, Binary) test using PS and CS networks*4 Image: Communication state MS over IMS Test Performs SMS send/receive test via IMS server Image: Communication state	V-CDMA W-CDMA/HSPA/HSPA Evolution Packet Calling/Answering W-CDMA/HSPA/HSPA Evolution Packet UE Side Disconnect W-CDMA/HSPA/HSPA Evolution Packet Network Side Disconnect PPP Packet Calling PPP Packet Calling PPP Packet UE Side Disconnect SM GPRS/EGPRS Packet Calling/Answering GPRS/EGPRS Packet UE Side Disconnect	Performs DL2CC carrier application tests Performs DL3CC carrier application tests Performs UL2CC carrier application tests		✓ ✓	√	
TD-SCDMA/HSPA*7 Packet UE Side Disconnect Connects server and performs application test using packet data communications TD-SCDMA/HSPA*7 Packet Network Side Disconnect Image: Connects server and performs application test using packet data communications saging TWS Message Sending Performs ETWS message send test during Idle or Communication state Image: Connects server and performs CMAS message send test during Idle or Communication state Image: Connects server and performs CMAS message send test during Idle or Communication state Image: Connects server and performs CMAS message send test during Idle or Communication state Image: Connects server and performs CMAS message send test during Idle or Communication state Image: Connects server and performs CMAS message send test during Idle or Communication state Image: Connects server and performs CMAS message send test during Idle or Communication state Image: Connects server and performs CMAS message send test during Idle or Communication state Image: Connects server and performs CMAS message send test during Idle or Communication state Image: Connects server and performs CMAS message send test during Idle or Communication state Image: Connects server and performs CMAS message send test during Idle or Communication state Image: Connects server and performs CMAS message send test during Idle or Communication state Image: Connects server and performs CMAS message send test during Idle or Communication state Image: Connects server and performs CMAS message send test during Idle or Communication state Image: Connects server and performs CMAS message send test during Idle or Communication state <t< td=""><td>V-CDMA W-CDMA/HSPA/HSPA Evolution Packet Calling/Answering W-CDMA/HSPA/HSPA Evolution Packet UE Side Disconnect W-CDMA/HSPA/HSPA Evolution Packet Vetwork Side Disconnect PPP Packet Calling PPP Packet Calling PPP Packet UE Side Disconnect SM GPRS/EGPRS Packet UE Side Disconnect GPRS/EGPRS Packet UE Side Disconnect GPRS/EGPRS Packet Network Side Disconnect</td><td>Performs DL2CC carrier application tests Performs DL3CC carrier application tests Performs UL2CC carrier application tests</td><td></td><td>✓ ✓</td><td>√</td><td></td></t<>	V-CDMA W-CDMA/HSPA/HSPA Evolution Packet Calling/Answering W-CDMA/HSPA/HSPA Evolution Packet UE Side Disconnect W-CDMA/HSPA/HSPA Evolution Packet Vetwork Side Disconnect PPP Packet Calling PPP Packet Calling PPP Packet UE Side Disconnect SM GPRS/EGPRS Packet UE Side Disconnect GPRS/EGPRS Packet UE Side Disconnect GPRS/EGPRS Packet Network Side Disconnect	Performs DL2CC carrier application tests Performs DL3CC carrier application tests Performs UL2CC carrier application tests		✓ ✓	√	
TD-SCDMA/HSPA*7 Packet UE Side Disconnect Connects server and performs application test using packet data communications TD-SCDMA/HSPA*7 Packet Network Side Disconnect Image: Connects server and performs application test using packet data communications saging TWS Message Sending Performs ETWS message send test during Idle or Communication state Image: Connects server and performs CMAS message send test during Idle or Communication state Image: Connects server and performs CMAS message send test during Idle or Communication state Image: Connects server and performs CMAS message send test during Idle or Communication state Image: Connects server and performs CMAS message send test during Idle or Communication state Image: Connects server and performs CMAS message send test during Idle or Communication state Image: Connects server and performs CMAS message send test during Idle or Communication state Image: Connects server and performs CMAS message send test during Idle or Communication state Image: Connects server and performs CMAS message send test during Idle or Communication state Image: Connects server and performs CMAS message send test during Idle or Communication state Image: Connects server and performs CMAS message send test during Idle or Communication state Image: Connects server and performs CMAS message send test during Idle or Communication state Image: Connects server and performs CMAS message send test during Idle or Communication state Image: Connects server and performs CMAS message send test during Idle or Communication state Image: Connects server and performs CMAS message send test during Idle or Communication state <t< td=""><td>V-CDMA W-CDMA/HSPA/HSPA Evolution Packet Calling/Answering W-CDMA/HSPA/HSPA Evolution Packet Calling/Answering W-CDMA/HSPA/HSPA Evolution Packet UE Side Disconnect W-CDMA/HSPA/HSPA Evolution Packet Network Side Disconnect PPP Packet Calling PPP Packet UE Side Disconnect SM GPRS/EGPRS Packet Calling/Answering GPRS/EGPRS Packet UE Side Disconnect GPRS/EGPRS Packet Network Side Disconnect D-SCDMA</td><td>Performs DL2CC carrier application tests Performs DL3CC carrier application tests Performs UL2CC carrier application tests</td><td></td><td>✓ ✓</td><td>√</td><td></td></t<>	V-CDMA W-CDMA/HSPA/HSPA Evolution Packet Calling/Answering W-CDMA/HSPA/HSPA Evolution Packet Calling/Answering W-CDMA/HSPA/HSPA Evolution Packet UE Side Disconnect W-CDMA/HSPA/HSPA Evolution Packet Network Side Disconnect PPP Packet Calling PPP Packet UE Side Disconnect SM GPRS/EGPRS Packet Calling/Answering GPRS/EGPRS Packet UE Side Disconnect GPRS/EGPRS Packet Network Side Disconnect D-SCDMA	Performs DL2CC carrier application tests Performs DL3CC carrier application tests Performs UL2CC carrier application tests		✓ ✓	√	
TD-SCDMA/HSPA*7 Packet Network Side Disconnect Image: Comparison of the two of the two of the two of two	V-CDMA W-CDMA/HSPA/HSPA Evolution Packet Calling/Answering W-CDMA/HSPA/HSPA Evolution Packet UE Side Disconnect W-CDMA/HSPA/HSPA Evolution Packet UE Side Disconnect PPP Packet Calling PPP Packet Calling PPP Packet UE Side Disconnect SSM GPRS/EGPRS Packet Calling/Answering GPRS/EGPRS Packet UE Side Disconnect GPRS/EGPRS Packet Network Side Disconnect D-SCDMA	Performs DL2CC carrier application tests Performs DL3CC carrier application tests Performs UL2CC carrier application tests		✓ ✓	√	
saging Performs ETWS message send test during Idle or Communication state ✓ ✓ – TWS Message Sending Performs CMAS message send test during Idle or Communication state ✓ ✓ – IMAS Message Sending Performs CMAS message send test during Idle or Communication state ✓ ✓ – IBS Message Sending Performs CBS message send test during Idle or Communication state – ✓ ✓ – IMAS Message Sending/Receiving Performs SMS (7 bit-ASCII, Unicode, Binary) test using PS and CS networks ^{*4} ✓ ✓ ✓ iMS over IMS Test Performs SMS send/receive test via IMS server ✓ – –	V-CDMA W-CDMA/HSPA/HSPA Evolution Packet Calling/Answering W-CDMA/HSPA/HSPA Evolution Packet UE Side Disconnect W-CDMA/HSPA/HSPA Evolution Packet Network Side Disconnect PPP Packet Calling PPP Packet UE Side Disconnect PPP Packet Network Side Disconnect SSM GPRS/EGPRS Packet Calling/Answering GPRS/EGPRS Packet Network Side Disconnect GPRS/EGPRS Packet Network Side Disconnect D-SCDMA TD-SCDMA/HSPA*7 Packet Calling/Answering	Performs DL2CC carrier application tests Performs DL3CC carrier application tests Performs UL2CC carrier application tests Connects server and performs application test using packet data communications		✓ ✓	√	_
TWS Message Sending Performs ETWS message send test during Idle or Communication state ✓ ✓ ✓ – MAS Message Sending Performs CMAS message send test during Idle or Communication state ✓ ✓ – – IBS Message Sending Performs CBS message send test during Idle or Communication state ✓ ✓ – – MSM Sessage Sending/Receiving Performs CBS message send test during Idle or Communication state – ✓ ✓ ✓ MSM Sessage Sending/Receiving Performs SMS (7 bit-ASCII, Unicode, Binary) test using PS and CS networks*4 ✓ ✓ ✓ – MS over IMS Test Performs SMS send/receive test via IMS server ✓ – – –	V-CDMA W-CDMA/HSPA/HSPA Evolution Packet Calling/Answering W-CDMA/HSPA/HSPA Evolution Packet UE Side Disconnect W-CDMA/HSPA/HSPA Evolution Packet Network Side Disconnect PPP Packet Calling PPP Packet Calling PPP Packet UE Side Disconnect PPP Packet Network Side Disconnect GPRS/EGPRS Packet UE Side Disconnect GPRS/EGPRS Packet Network Side Disconnect D-SCDMA TD-SCDMA/HSPA*7 Packet Calling/Answering TD-SCDMA/HSPA*7 Packet UE Side Disconnect	Performs DL2CC carrier application tests Performs DL3CC carrier application tests Performs UL2CC carrier application tests Connects server and performs application test using packet data communications		✓ ✓	√	
MAS Message Sending Performs CMAS message send test during Idle or Communication state ✓ ✓ – IBS Message Sending Performs CBS message send test during Idle or Communication state – ✓ ✓ ✓ MS Message Sending/Receiving Performs SMS (7 bit-ASCII, Unicode, Binary) test using PS and CS networks ^{*4} ✓ ✓ ✓ ✓ MS over IMS Test Performs SMS send/receive test via IMS server ✓ ✓ – –	V-CDMA W-CDMA/HSPA/HSPA Evolution Packet Calling/Answering W-CDMA/HSPA/HSPA Evolution Packet UE Side Disconnect W-CDMA/HSPA/HSPA Evolution Packet UE Side Disconnect PPP Packet Calling PPP Packet Calling PPP Packet UE Side Disconnect SM GPRS/EGPRS Packet Calling/Answering GPRS/EGPRS Packet UE Side Disconnect D-SCDMA TD-SCDMA/HSPA* ⁷ Packet UE Side Disconnect TD-SCDMA/HSPA* ⁷ Packet Network Side Disconnect TD-SCDMA/HSPA* ⁷ Packet Network Side Disconnect	Performs DL2CC carrier application tests Performs DL3CC carrier application tests Performs UL2CC carrier application tests Connects server and performs application test using packet data communications		✓ ✓	√	
IBS Message Sending Performs CBS message send test during Idle or Communication state - ✓ ✓ MS Message Sending/Receiving Performs SMS (7 bit-ASCII, Unicode, Binary) test using PS and CS networks*4 ✓ ✓ ✓ MS over IMS Test Performs SMS send/receive test via IMS server ✓ ✓ ✓ ✓	V-CDMA W-CDMA/HSPA/HSPA Evolution Packet Calling/Answering W-CDMA/HSPA/HSPA Evolution Packet UE Side Disconnect W-CDMA/HSPA/HSPA Evolution Packet UE Side Disconnect W-CDMA/HSPA/HSPA Evolution Packet Network Side Disconnect PPP Packet Calling PPP Packet Calling PPP Packet VE Side Disconnect GPRS/EGPRS Packet Calling/Answering GPRS/EGPRS Packet VE Side Disconnect GPRS/EGPRS Packet Network Side Disconnect D-SCDMA/HSPA* ⁷ Packet Calling/Answering TD-SCDMA/HSPA* ⁷ Packet VE Side Disconnect TD-SCDMA/HSPA* ⁷ Packet Network Side Disconnect Side Disconnect	Performs DL2CC carrier application tests Performs UL2CC carrier application tests Performs UL2CC carrier application tests Connects server and performs application test using packet data communications Connects server and performs application test using packet data communications			✓ ✓ ✓	
IBS Message Sending Performs CBS message send test during Idle or Communication state - ✓ ✓ MS Message Sending/Receiving Performs SMS (7 bit-ASCII, Unicode, Binary) test using PS and CS networks*4 ✓ ✓ ✓ MS over IMS Test Performs SMS send/receive test via IMS server ✓ ✓ ✓ ✓	V-CDMA W-CDMA/HSPA/HSPA Evolution Packet Calling/Answering W-CDMA/HSPA/HSPA Evolution Packet UE Side Disconnect W-CDMA/HSPA/HSPA Evolution Packet UE Side Disconnect W-CDMA/HSPA/HSPA Evolution Packet Network Side Disconnect PPP Packet Calling PPP Packet UE Side Disconnect PPP Packet Vetwork Side Disconnect GPRS/EGPRS Packet Calling/Answering GPRS/EGPRS Packet Network Side Disconnect D-SCDMA/HSPA* ⁷ Packet Calling/Answering TD-SCDMA/HSPA* ⁷ Packet UE Side Disconnect TD-SCDMA/HSPA* ⁷ Packet Network Side Disconnect Siging TWS Message Sending	Performs DL2CC carrier application tests Performs DL3CC carrier application tests Performs UL2CC carrier application tests Connects server and performs application test using packet data communications Connects server and performs application test using packet data communications Performs ETWS message send test during Idle or Communication state			✓ ✓ ✓	
MS Message Sending/Receiving Performs SMS (7 bit-ASCII, Unicode, Binary) test using PS and CS networks*4 ✓ ✓ ✓ MS over IMS Test Performs SMS send/receive test via IMS server ✓ ✓ — —	V-CDMA W-CDMA/HSPA/HSPA Evolution Packet Calling/Answering W-CDMA/HSPA/HSPA Evolution Packet UE Side Disconnect W-CDMA/HSPA/HSPA Evolution Packet UE Side Disconnect W-CDMA/HSPA/HSPA Evolution Packet Network Side Disconnect PPP Packet Calling PPP Packet UE Side Disconnect SSM GPRS/EGPRS Packet Calling/Answering GPRS/EGPRS Packet VE Side Disconnect D-SCDMA/HSPA* ⁷ Packet Calling/Answering TD-SCDMA/HSPA* ⁷ Packet UE Side Disconnect TD-SCDMA/HSPA* ⁷ Packet Network Side Disconnect Side Disconnect TD-SCDMA/HSPA* ⁷ Packet Network Side Disconnect TD-SCDMA/HSPA* ⁷ Packet Network Side Disconnect TD-SCDMA/HSPA* ⁷ Packet Network Side Disconnect Side Disconnect TD-SCDMA/HSPA* ⁷ Packet Network Side Disconnect TD-SCDMA/HSPA* ⁷ Packet Network Side Disconnect Side Disconnect TD-SCDMA/HSPA* ⁷ Packet Network Side Disconnect SCDMA/HSPA* ⁷ Packet Network Side Disconnect SUBMA/HSPA* ⁷ Packet Network Side Disconnect SUBMA Network Sid	Performs DL2CC carrier application tests Performs DL3CC carrier application tests Performs UL2CC carrier application tests Connects server and performs application test using packet data communications Connects server and performs application test using packet data communications Performs ETWS message send test during Idle or Communication state			✓ ✓ ✓	
MS over IMS Test Performs SMS send/receive test via IMS server ✓ − −	V-CDMA W-CDMA/HSPA/HSPA Evolution Packet Calling/Answering W-CDMA/HSPA/HSPA Evolution Packet UE Side Disconnect W-CDMA/HSPA/HSPA Evolution Packet Network Side Disconnect PPP Packet Calling PPP Packet Calling PPP Packet UE Side Disconnect SM GPRS/EGPRS Packet Calling/Answering GPRS/EGPRS Packet UE Side Disconnect D-SCDMA TD-SCDMA/HSPA* ⁷ Packet Calling/Answering TD-SCDMA/HSPA* ⁷ Packet Network Side Disconnect Saging TWS Message Sending MAS Message Sending	Performs DL2CC carrier application tests Performs DL3CC carrier application tests Performs UL2CC carrier application tests Connects server and performs application test using packet data communications Connects server and performs application test using packet data communications Performs ETWS message send test during Idle or Communication state Performs CMAS message send test during Idle or Communication state	√		✓ ✓ ✓ — —	
	V-CDMA W-CDMA/HSPA/HSPA Evolution Packet Calling/Answering W-CDMA/HSPA/HSPA Evolution Packet UE Side Disconnect W-CDMA/HSPA/HSPA Evolution Packet Network Side Disconnect PPP Packet Calling PPP Packet Calling PPP Packet UE Side Disconnect PPP Packet Network Side Disconnect GPRS/EGPRS Packet Calling/Answering GPRS/EGPRS Packet UE Side Disconnect D-SCDMA TD-SCDMA/HSPA* ⁷ Packet Calling/Answering TD-SCDMA/HSPA* ⁷ Packet Network Side Disconnect Sign TD-SCDMA/HSPA* ⁷ Packet Network Side Disconnect TD-SCDMA/HSPA* ⁷ Packet Network Side Disconnect TD-SCDMA/HSPA* ⁷ Packet Network Side Disconnect Sign TWS Message Sending TMS Message Sending TBS Message Sending	Performs DL2CC carrier application tests Performs DL3CC carrier application tests Performs UL2CC carrier application tests Connects server and performs application test using packet data communications Connects server and performs application test using packet data communications Performs ETWS message send test during Idle or Communication state Performs CMAS message send test during Idle or Communication state Performs CBS message send test during Idle or Communication state	✓ -		✓ ✓ ✓ — — ✓	
MS Message Continuous Sending Sends selected multiple SMS to UE continuously 🗸 🖌 🖌	V-CDMA W-CDMA/HSPA/HSPA Evolution Packet Calling/Answering W-CDMA/HSPA/HSPA Evolution Packet UE Side Disconnect W-CDMA/HSPA/HSPA Evolution Packet UE Side Disconnect PPP Packet Calling PPP Packet Calling PPP Packet UE Side Disconnect GPRS/EGPRS Packet Calling/Answering GPRS/EGPRS Packet UE Side Disconnect GPRS/EGPRS Packet UE Side Disconnect TD-SCDMA/HSPA* ⁷ Packet Calling/Answering TD-SCDMA/HSPA* ⁷ Packet UE Side Disconnect Saging TWS Message Sending ESS Message Sending ESS Message Sending ESS Message Sending ESS Message Sending	Performs DL2CC carrier application tests Performs DL3CC carrier application tests Performs UL2CC carrier application tests Connects server and performs application test using packet data communications Connects server and performs application test using packet data communications Performs ETWS message send test during Idle or Communication state Performs CBS message send test during Idle or Communication state Performs SMS (7 bit-ASCII, Unicode, Binary) test using PS and CS networks*4	✓ - ✓		- - - - -	
	V-CDMA W-CDMA/HSPA/HSPA Evolution Packet Calling/Answering W-CDMA/HSPA/HSPA Evolution Packet UE Side Disconnect W-CDMA/HSPA/HSPA Evolution Packet UE Side Disconnect W-CDMA/HSPA/HSPA Evolution Packet Network Side Disconnect PPP Packet Calling PPP Packet Calling PPP Packet UE Side Disconnect GPRS/EGPRS Packet Calling/Answering GPRS/EGPRS Packet UE Side Disconnect GPRS/EGPRS Packet VE Side Disconnect D-SCDMA/HSPA* ⁷ Packet Calling/Answering TD-SCDMA/HSPA* ⁷ Packet UE Side Disconnect TD-SCDMA/HSPA* ⁷ Packet Network Side Disconnect TD-SCDMA/HSPA* ⁷ Packet Network Side Disconnect Saging TWS Message Sending MS Message Sending MS Message Sending MS Nessage Sending MS over IMS Test	Performs DL2CC carrier application tests Performs UL2CC carrier application tests Performs UL2CC carrier application tests Connects server and performs application test using packet data communications Connects server and performs application test using packet data communications Performs ETWS message send test during Idle or Communication state Performs CMAS message send test during Idle or Communication state Performs CBS message send test during Idle or Communication state Performs CBS message send test during Idle or Communication state Performs SMS (7 bit-ASCII, Unicode, Binary) test using PS and CS networks*4 Performs SMS send/receive test via IMS server	✓ - ✓ ✓			

*1: Ciphering function not supported *2: Support for installing the Enhanced Multi-signalling Unit (MD8475B-071) is expected

*5: Limited to 50 Mbps throughput when MD8475B-070 installed *6: Requires MD8475B-071 *7: DCH Measurement Occasion/Idle Interval Measurement function not supported *8: Requires separate MMS server

in future. *3: Only dual system configuration supported *4: Two-way tests using two UEs not supported

Signalling Tester MD8475B Panel Layout



- Remote lamp
- 2 Local key
- **8** Power switch
- 4 Headphone jack
- **6** Microphone jack
- **6** USB connectors
- Ø Display
- 8 Hard disk access lamp
- SMA-type DL Output 1/2/5/6 connector
- SMA-type DL Output 3/4/7/8 connector
- **1** N-type Main I/O connector
- N-type auxiliary I/O 1/2 connector
- B Power inlet
- Ithernet I/O connector for Measure
- **(b)** Call Proc Ethernet I/O connectors
- USB connectors

- **()** Ethernet 1 connector
- 1 Ethernet 0 connector
- Hard disk
- **Ø** Sync Input connector
- **②** Sync Output connectors
- 2 VGA connector
- **1 Reference signal input connector**
- **2** Reference signal output connector
- GPIB connector
- Trigger output connector
- **1** Trigger input connector
- ARB I/O connector
- Timing I/O connectors for call processing
- **1 Enhanced Baseband Interface connectors**
- Safety label

Main Frame Options

Extended RF MD8475B-002

This option is required to simulate the operation of three or more basestation cells. It supports 8Tx/4RX using the MD8475B.

Fading IO Option MD8475B-004

Combining the Signalling Tester MD8430A with the fading option and the MD8475B supports configuration of a fading test environment.

IP Extension Option MD8475B-005

This option enables FTP throughput testing with multiple external servers.

Multi-cell Software MX847502B

This option is required when simultaneously activating two or more cells such as at handover tests within the same system, Inter-RAT tests between different systems, LTE Carrier Aggregation tests, etc.

Multimedia Interface Software MX847508B

This option is required when performing end-to-end voice tests with microphones and speakers (headset) connected to the MD8475B. It can be used for W-CDMA and GSM AMR-NB (AMR Narrowband), GSM EFR (Enhanced Full Rate Speech), FR (Full Rate Speech), and HR (Half Rate Speech) codecs.

AMR-WB MX847508B-001

This option supports the W-CDMA AMR-WB (AMR Wideband) codec. It requires the MX847508B.

Supported voice codec list

Supported Codecs	Multimedia Interface Software MX847508B	AMR-WB MX847508B-001
AMR-NB (W-CDMA/GSM)	~	—
GSM-EFR (GSM)	~	—
GSM-FR (GSM)	~	_
GSM-HR (GSM)	✓	—
AMR-WB (W-CDMA)	—	✓

SmartStudio MX847570B

This software supports the user interface for scenario-less testing. In addition to offering functions such as sending and receiving SMS messages, sending and receiving ETWS/CMAS messages, making and receiving voice calls, and sending and receiving data packets, it also supports CSCF server functions required for IMS service tests.

Support Service

MX847570B 1Year Support Service MX847570B-SS110

This service contract offers customers 1 year of support for technical enquiries as well as updates to the latest software versions adding extra functionality and bug fixes via downloads from the web page.

W-CDMA

• Basic Configuration (Voice/Video/Packet)

Multi-signalling Unit MD8475B-070

W-CDMA Simulation Software MX847510B

W-CDMA Option MX847570B-010

These are for basic W-CDMA configuration. These tests support voice, videophone, packet, and SMS tests.

Options

HSPA Evolution/DC-HSDPA Option MX847510B-011 HSPA Evolution/DC-HSDPA Option MX847570B-011

These options support HSPA Evolution and DC-HSPA packet communications tests for high-speed packet services used by W-CDMA systems.

3GPP TS 25.306 Category List for MX847570A

HSDPA

HS-DSCH Category	HS-DSCH Codes	Minimum Inter-TTI	TB-Sizes	Total Number of Soft Channel Bits	Modulation	Maximum Throughput [bps]
5*	5	1	7298	57600	QPSK/16QAM	3649000
6	5	1	7298	67200	QPSK/16QAM	3649000
7*	10	1	14411	115200	QPSK/16QAM	7205500
8	10	1	14411	134400	QPSK/16QAM	7205500
9	15	1	20251	172800	QPSK/16QAM	10125500
10	15	1	27952	172800	QPSK/16QAM	13976000
12	5	1	3630	28800	QPSK	1815000
13	15	1	35280	259200	Not Applicable (dual cell operation	17640000
14	15	1	42192	259200	not supported)	21096000
21	15	1	23370	345600	QPSK/16QAM	23370000
22	15	1	27952	345600	QPSK/16QAM	27952000
23	15	1	35280	518400	QPSK/16QAM	35280000
24	15	1	42192	518400	64QAM	42192000

HSUPA

E-DCH Category	E-DCH Codes	Minimum Spreading Factor	Support for TTI EDCH	TB-Sizes E-DCH TTI	Maximum Throughput [bps]
3	2	SF4	10 ms TTI	14484	1459500
5	2	SF2	10 ms TTI	20000	2918500
6	4	SF2	10 ms TTI	14484	5760000

*: Not supported when UE specifies a category

LTE

Basic Configuration

Multi-signalling Unit MD8475B-070 Enhanced Multi-signalling Unit MD8475B-071 LTE Simulation Software MX847550B LTE Option MX847570B-050

These are for basic LTE FDD/TDD configuration. It supports both FDD and TDD technologies. These tests support confirmation of connections with LTE UEs during SISO, packet communications, and SMS sending/ receiving. In addition, multi-cell tests are supported by installing the Multi-cell Software MX847502B.

3GPP TS 36.306 V14.10.0 (2019-03) Category List

Downlink physical layer parameter values set by the field UE-Category

UE DL Category	Maximum number of DL-SCH transport block bits received within a TTI	Maximum number of bits of a DL-SCH transport block received within a TTI	Total number of soft channel bits	Maximum number of supported layers for spatial multiplexing in DL
DL Category M1	1000	1000	25344	1
DL Category M2	4008	4008	73152	1
DL Category 0	1000	1000	25344	1
DL Category 1 bis	10296	10296	250368	1
	150752	75376	1827072	2
DL Category 4 DL Category 6	301504	149776 (4 layers, 64QAM) 75376 (2 layers, 64QAM)	3654144	2 or 4
DL Category 7	301504	149776 (4 layers, 64QAM) 75376 (2 layers, 64QAM)	3654144	2 or 4
DL Category 9	452256	149776 (4 layers, 64QAM) 75376 (2 layers, 64QAM)	5481216	2 or 4
DL Category 10	452256	149776 (4 layers, 64QAM) 75376 (2 layers, 64QAM)	5481216	2 or 4
DL Category 11	603008	149776 (4 layers, 64QAM) 195816 (4 layers, 256QAM) 75376 (2 layers, 64QAM) 97896 (2 layers, 256QAM)	7308288	2 or 4
DL Category 12	603008	149776 (4 layers, 64QAM) 195816 (4 layers, 256QAM) 75376 (2 layers, 64QAM) 97896 (2 layers, 256QAM)	7308288	2 or 4
DL Category 13	391632	195816 (4 layers, 256QAM) 97896 (2 layers, 256QAM)	3654144	2 or 4
DL Category 14	3916560	391656 (8 layers, 256QAM)	47431680	8
DL Category 15	749856- 807744	195816 (4 layers, 256QAM, if alternativeTBS-Index-r14 is not supported) 201936 (4 layers, 256QAM, if alternativeTBS-Index-r14 is supported) 75376 (2 layers, 64QAM) 97896 (2 layers, 64QAM) 97896 (2 layers, 256QAM, if alternativeTBS-Index-r14 is not supported) 100752 (2 layers, 256QAM, if alternativeTBS-Index-r14 is supported)	9744384	2 or 4
DL Category 16	978960- 1051360	149776 (4 layers, 64QAM) 195816 (4 layers, 256QAM, if alternativeTBS-Index-r14 is not supported) 201936 (4 layers, 256QAM, if alternativeTBS-Index-r14 is supported) 75376 (2 layers, 64QAM) 97896 (2 layers, 256QAM, if alternativeTBS-Index-r14 is not supported) 100752 (2 layers, 256QAM, if alternativeTBS-Index-r14 is supported)	12789504	2 or 4
DL Category 17	25065984	391656 (8 layers, 256QAM)	303562752	8
DL Category 18	1174752- 1211616	[299856 (8 layers, 64QAM)] 391656 (8 layers, 54QAM)] 149776 (4 layers, 256QAM)] 149776 (4 layers, 64QAM) 195816 (4 layers, 256QAM, if alternativeTBS-Index-r14 is supported) 75376 (2 layers, 256QAM, if alternativeTBS-Index-r14 is not supported) 76376 (2 layers, 256QAM, if alternativeTBS-Index-r14 is not supported) 100752 (2 layers, 256QAM, if alternativeTBS-Index-r14 is supported)	14616576	2 or 4 [or 8]

UE DL Category	Maximum number of DL-SCH transport block bits received within a TTI	Maximum number of bits of a DL-SCH transport block received within a TTI	Total number of soft channel bits	Maximum number of supported layers for spatial multiplexing in DL
DL Category 19	1566336- 1658272	[299856 (8 layers, 64QAM) 391656 (8 layers, 256QAM)] 149776 (4 layers, 426QAM) 195816 (4 layers, 426QAM) 195816 (4 layers, 256QAM, if alternativeTBS-Index-r14 is supported) 75376 (2 layers, 256QAM, if alternativeTBS-Index-r14 is not supported) 70752 (2 layers, 256QAM, if alternativeTBS-Index-r14 is supported)	19488768	2 or 4 [or 8]
DL Category 20	1948064- 2019360	[299856 (8 layers, 64QAM) 391656 (8 layers, 256QAM)] 149776 (4 layers, 40QAM) 195816 (4 layers, 40QAM) 195816 (4 layers, 256QAM, if alternativeTBS-Index-r14 is supported) 75376 (2 layers, 256QAM, if alternativeTBS-Index-r14 is not supported) 100752 (2 layers, 256QAM, if alternativeTBS-Index-r14 is supported)	24360960	2 or 4 [or 8]
DL Category 21	1348960- 1413120	149776 (4 layers, 64QAM) 195816 (4 layers, 256QAM, if alternativeTBS-Index-r14 is not supported) 201936 (4 layers, 256QAM, if alternativeTBS-Index-r14 is supported) 75376 (2 layers, 64QAM) 97896 (2 layers, 64QAM) 97896 (2 layers, 256QAM, if alternativeTBS-Index-r14 is not supported) 100752 (2 layers, 256QAM, if alternativeTBS-Index-r14 is supported)	17052672	2 or 4

Uplink physical layer parameter values set by the field UE-Category

UE UL Category	Maximum number of UL-SCH transport block bits transmitted within a TTI	Maximum number of bits of an UL-SCH transport block transmitted within a TTI	Support for 64QAM in UL	Support for 256QAM in UL
UL Category M1	1000 or 2984	1000 or 2984	No	No
UL Category M2	6968	6968	No	No
UL Category 0	1000	1000	No	No
UL Category 1 bis	5160	5160	No	No
UL Category 3	51024	51024	No	No
UL Category 5	75376	75376	Yes	No
UL Category 7	102048	51024	No	No
UL Category 8	1497760	149776	Yes	No
UL Category 13	150752	75376	Yes	No
UL Category 14	9585664	149776	Yes	No
UL Category 15	226128	75376	Yes	No
UL Category 16	105528	105528	Yes	Yes
UL Category 17	2119360	211936	Yes	Yes
UL Category 18	211056	105528	Yes	Yes
UL Category 19	13563904	211936	Yes	Yes
UL Category 20	316584	105528	Yes	Yes
UL Category 21	301504	75376	Yes	No

* These UE Category tables show the case when MD8475B-071 is installed.

Options

LTE 2×2 MIMO Option MX847550B-020

This option adds 2×2 MIMO to the MX847550B.

LTE 4×4 MIMO Option MX847550B-021

This option adds 4×4 MIMO to the MX847550B.

LTE Licensed Assisted Access (LAA) Option MX847550B-030

This software option provides LTE Licensed Assisted Access (LAA) capability that can be used with the MIMO options and the Carrier Aggregation Options.

LTE Carrier Aggregation Option MX847550B-040

This software option supports LTE 2CC Carrier Aggregation. It supports the 2CC SISO test environment. Additionally, installing the MX847550B-020 software supports the 2CC MIMO test environment.

LTE Carrier Aggregation DL3CCs Option MX847550B-041

This software option supports LTE 3CC Carrier Aggregation. It supports the 3CC SISO test environment. Additionally, installing the MX847550B-020 software supports the 3CC MIMO test environment.

LTE Carrier Aggregation DL4CCs Option MX847550B-042

This software option supports LTE 4CC Carrier Aggregation. It supports the 4CC SISO test environment. Additionally, installing the MX847550B-020 software supports the 4CC MIMO test environment.

LTE Carrier Aggregation DL5CCs Option MX847550B-043

This software option supports LTE 5CC Carrier Aggregation. It supports the 5CC SISO test environment. Additionally, installing the MX847550B-020 software supports the 5CC MIMO test environment.

LTE RoHC Option MX847550B-060

This option adds better compression algorithms to improve LTE IP packet transfer efficiency.

Supported Profiles

IP	Profile
0x0000	No compression (LTE)/Uncompressed (UMTS)
0x0001	RTP/UDP/IP
0x0002	UDP/IP

LTE 20 Layers Extension Option MX847550B-070

This option enables LTE 20 Layers (LTE 5CC, 4×4 MIMO) testing. If this option is not installed, LTE 16 Layers (4×4 MIMO for 3CCs and 2×2 MIMO for 2CCs out of LTE 5CCs) is maximum.

GSM

Basic Configuration

GSM Signalling Unit MD8475B-020 GSM/GPRS Simulation Software MX847520B

GSM Option MX847570B-020

This is the basic configuration for performing GSM/GPRS tests. It supports voice and packet communications tests, SMS sending and receiving, etc. Additionally, it can be used for evaluating application functions using EGPRS communications for EGPRS high-speed data communications.

Supported EGPRS Specifications

	Frequency Bandwidth	850, 900, 1800, 1900 MHz
	Modulation & Coding	MCS 1, 2, 3, 4 (GMSK)
Lover 1	Scheme	MCS 5, 6, 7, 8, 9 (8PSK)
Layer 1	Number of Slots	Up to Multi Slot Class 12
	Number of Slots	(DL: 4/UL: 4/SUM: 5)
	Channel Combination	Combination 11 & 13
Layer 2, 3	Broadcasting Control Channel	ВССН/СССН, РВССН/РССН
	ARQ Type	Type 1
	Window Size	64 to 192
Standard		3GPP Release 99

TD-SCDMA

Basic Configuration

TD-SCDMA Signalling Unit MD8475B-040 TD-SCDMA Simulation Software MX847540B TD-SCDMA Option MX847570B-040

These are for basic TD-SCDMA/TD-HSUPA*1 configuration which support voice, videophone, packet, and SMS tests.

3GPP TS 25.306

TD-HSDPA

HS-DSCH category	Maximum number of HSDSCH codes per timeslot	Maximum number of HSDSCH timeslots per TTI	Maximum number of HSDSCH transport channel bits can be received within an HSDSCH TTI	Total number of soft channel bits	Maximum Throughput [bps]
Category 1 to 3	16	2	2788	11264	557600
Category 4 to 6	16	2	5600	22528	1120000
Category 7 to 9	16	3	8416	33792	1688200
Category 10 to 12	16	4	11226	45056	2245200
Category 13 to 15	16	5	14043	56320	2808600

TD-HSUPA

E-DCH category	Maximum number of E-DCH timeslots per TTI	Maximum number of E-DCH transport channel bits that can be received within an E-DCH TTI	Maximum Throughput [bps]
Category 1	2*2	2754	550800
Category 2	3*2	4162	832400
Category 3	2*2	5532	1106400
Category 4	3*2	8348	1669600
Category 5	4*2	11160	2232000
Category 6	5* ²	11160	2232000

*1: MX847570B supports Category 6 only.

*2: One timeslot supports two physical channels when 16QAM not used.

IMS Options

IMS Script Basic Option MX847570B-060

This software supports scripting of the communication procedure between the test UE and CSCF server using a ladder sequence to provide a very flexible and expandable test environment.

XCAP Script Option MX847570B-061

This option provides a test environment with high flexibility and expandability for creating scripts using a ladder sequence to edit XCAP messages between the UE and server without the need to prepare an actual server.

IMS Log Import Option MX847570B-062

This software option enables importing Wireshark logs, and create IMS script automatically. This Script is editable using Add-in Sever window. This option help flexible evaluation of IMS.

Extended CSCF Option MX847570B-080

This software option adds functions for calling from the network to UE as well as extended functions for CSCF-server-side network congestion and no response status.

IMS Supplementary Service Option MX847570B-081

This software option adds other service tests, including VoLTE caller ID display, call forwarding, call holding, etc.

RCS Basic Option MX847570B-083

This software option simulates RCS services. It is used to perform tests including RCS Configuration, Registration, Instant Messaging, etc.

GBA Authentication Option MX847570B-084

This option has the 3GPP GBA Authentication algorithm, authentication procedure and parameter settings for simulating GBA operations.

IMS Early Media Option MX847570B-085

This software supports IMS Early Media sequence tests. It can be used to confirm customized call tone services at the network side, such as NRBT (Network Ring Back Tone) and CAT (Customized Alerting Tone).

RTP Frame Control Option MX847570B-086

This option is for controlling media data (RTP packets) during VoLTE communications. It can be used to configure a voice environment in the MUTE status and with fixed data; a measurement environment can be configured for abnormal audio quality verification and battery power consumption tests in a fixed state.

This option also supports UN-R144 compliant VoLTE (EVS) audio call tests. It can be used for WB AMR 12.65 kbps and EVS 13.2 kbps codecs.

Support Service (IMS options)

MX847570B-060 1-Year Technical Support Service MX847570B-TS160 This contract offers customers support for technical enquiries for 1 year.

MX847570B-061 1 Year Technical Support Service MX847570B-TS161 This contract offers customers support for technical enquiries for 1 year.

WLAN Offload Options

WLAN Offload Basic Option MX847570B-070

This software option provides an EAP authentication server for performing EAP over RADIUS communications (EAP-SIM/EAP- AKA) between a WLAN access point and the EAP authentication server. Additionally, data access by the physical bearers is displayed to verify the 3GPP/WLAN switchover.

ePDG Option MX847570B-071

This software option provides an ePDG server for testing the UE functions at Untrusted non-3GPP Access by running IKEv2 key exchanges and IPsec communications between the UE and ePDG. It requires the MX847570B-070 option as well.

ANDSF Option MX847570B-072

This software option provides the ANDSF function for testing the UE functions after ANDSF policy distribution to the UE. It requires the MX847570B-070 options as well.

Extended ePDG Option MX847570B-073

This software option supports configuration of an ePDG status fault test environment for inserting errors into the ePDG sequence, setting timeouts, etc. Additionally, this option can be used to support Fast Re-Authentication (EAP-SIM/EAP-AKA) tests without the need to generate UE-side authentication keys. It requires the MX847570B-070/ MX847570B-071.

eCall Options

eCall Tester (Perpetual License) MX703330E-PL010

This option simulates the PSAP used by eCall services to support the eCall sequence (MSD call \rightarrow Voice call) between the IVS and PSAP at a road accident.

The following test standards are supported:

- TS 26 .267 V8.6.0 (2011-03)
- TS 26 .268 V8.6.0 (2011-03)
- EN15722: 2015
- EN16062: 2015
- EN16454: 2015
- ISO3779: 2009

This option can be used as a test environment for model authentication in accordance with the EN16454 recommendations. This option provides audio replay and record functions.

MSD ERA GLONASS Option MX703330E-031

This option supports the MSD data communications function over SMS used by the ERA-GLONASS system

The following test standards are supported:

- GOST R 54619-2011
- GOST R 54620-2011
- GOST R 54721-2011
- GOST R 55530-2013

EGTS Server ERA GLONASS Option MX703330E-032

This option provides a test environment to send/receive and encode/ decode EGTS messages defined in the GOST R 54619/54620. MX703330E-031 is separately required.

NG112 LTE eCall Option MX703330E-041

This option provides functional tests for MSD data communication and voice call over IMS defined in the RFC8147 standard.

Multi-Cell Option MX703330E-061

This option provides the handover test environment required when setting two or more cells as well as the CS Fallback test environment at the eCall environment. Practical eCall module tests are supported using this option.

The cell combinations are as follows:

	LTE	W-CDMA	GSM
LTE*	—	✓	√
W-CDMA	\checkmark	✓	\checkmark
GSM	\checkmark	✓	\checkmark

*: VoLTE is not supported

Support Service

MX703330E 1-Year Support Service MX703330E-SS110

This service contract offers customers 1 year of support for technical enquiries as well as updates to the latest software versions adding extra functionality and bug fixes via downloads from the web page.

SSM Test PKG European eCall MX847503A-601

This test package provides automated test environment. Opening the test case on the SSM, it shows test procedures of test items defined in the (EC) 2017/79 and EN16454, and automatically configures the setting of MD8475A/MD8475B and eCall tester.

This test package also has report functions for each standards.

SSM Test PKG GOST 33467 MX847503 A-701

This test package provides automated test environment. Opening the test case on the SSM, it shows test procedures of test items defined in the GOST33467, and automatically configures the setting of MD8475A/MD8475B and eCall tester.

This test package also has report functions for each standards.

Scenario Tools

SIDE Software MX847580B SIP Option MX847580B-018

SIF Option MX84/580B-018

These software are for executing scenarios created using the MX843080A Scenario Integrated Development Environment in combination with the MX847510B, MX847520B, and MX847550B software.

Ciphering Option

W-CDMA Ciphering Option MX847510B-050

This option adds the W-CDMA ciphering function*^{1, *2} and supports for KASUMI (3GPP-recommended algorithm).

GSM/GPRS Ciphering Option MX847520B-050

This option adds the GSM/GPRS ciphering function^{*1, *2} and supports both the GSM A5/1, A5/2, and A5/3 ciphering algorithms as well as the GPRS GEA/1, GEA/2, and GEA/3 ciphering algorithms.

TD-SCDMA Ciphering Option MX847540B-050

This option adds the TD-SCDMA ciphering function $^{*1, *2}$ and supports SNOW 3G (3GPP-recommended algorithm).

LTE Ciphering Option MX847550B-050

This option adds the LTE ciphering function*^{1, *2} and supports SNOW 3G (3GPP-recommended algorithm) and AES.

*1: Does not work with MX847570B.

*2: The Integrity Algorithm does not require this option.

Upgrade Kits*

MD8475A to MD8475B Upgrade MD8475B-UG101 MD8475A to MD8475B Upgrade (with Ciphering) MD8475B-UG102 MD8475A to MD8475B Upgrade (with SIDE) MD8475B-UG103 MD8475A to MD8475B Upgrade (with Ciphering/SIDE) MD8475B-UG104 Windows 7 to Windows 10 Upgrade MD8475B-UG105 MD8475A to MD8475B Upgrade MD8475B-UG201 MD8475A to MD8475B Upgrade (with Ciphering) MD8475B-UG202 MD8475A to MD8475B Upgrade (with SIDE) MD8475B-UG203 MD8475A to MD8475B Upgrade (with Ciphering/SIDE) MD8475B-UG204

Windows 7 to Windows 10 Upgrade MD8475B-UG205

These retrofit kits upgrade the MD8475A in use to the MD8475B.

MSU Upgrade MD8475B-UG170 MSU Upgrade MD8475B-UG270

When upgrading the MD8475A in use to the MD8475B specifications, if a legacy unit such as the MD8475A-010 or MD8475A-040 is installed that cannot be transferred to the MD8475B-070 Multi-signalling Unit, the legacy unit must be changed to the MD8475B-070 with these retrofit kits.

*: Upgrade kit models vary according to the configuration of the MD8475A options in use; contact our sales section for more details.

eMSU Upgrade MD8475B-UG171 eMSU Upgrade MD8475B-UG271

The MD8475A-011, MD8475A-050 and MD8475A-070 can be changed to the MD8475B-071 when upgrading the MD8475A to the MD8475B.

eMSU Upgrade MD8475B-UG179 eMSU Upgrade MD8475B-UG279

The MD8475B-070 can be changed to the MD8475B-071.

Automation Tool

SmartStudio Manager MX847503A

This option increases the efficiency of evaluations by automating manual tests performed by the MX847570B SmartStudio software. In addition, the package includes test sequences required for evaluating basic functions.

Smartphone Control Platform MX847504A

Using this option, Android OS smartphone operations can be recorded via ADB and UE automated control scripts can be created, edited and run. As well as supporting automated control from the MX847503A, two-way automatic control of the measuring instrument and UE supports an operator-free test environment for higher test efficiency.

Signalling Tester MD8475B SmartStudio System Configuration

S	ystem	LTE	1.75	W-CDMA	TD-SCDMA	GSM	
Unit		LTE-A	LTE	nalling Tester MD8475B			
				ended RF MD8475B-002			
Unit Option				ling IO Option MD8475B-004			
			Mu	lti-cell Software MX847502B			
Platform Software		— Multimedia Interface Software MX847508B					
		AMR-WB MX847508B-001					
Hardware		Multi Signalling Unit MD8475B-070				GSM Signalling Unit MD8475B-020	
Basic Configuration		Enhanced Multi-signa MD8475B-07	alling Unit '1	-	_	_	
	Software	LTE Simulation So MX847550E		W-CDMA Simulation Software MX847510B	TD-SCDMA Simulation Software MX847540B	GSM/GPRS Simulation Software MX847520B	
		LTE 2×2 MIMO Option M LTE 4×4 MIMO Option M		-			
		LAA Option MX847550B-030					
		LTE Carrier Aggregation Option MX847550B-040					
Options		LTE Carrier Aggregation DL3CCs Option		HSPA Evolution/ DC-HSDPA Option MX847510B-011	_	_	
		MX847550B-041 LTE Carrier Aggregation DL4CCs Option		MIX047510B-011			
		MX847550B-042 LTE Carrier Aggregation DL5CCs Option MX847550B-043					
		LTE RoHC Option MX84	47550B-060	-			
Support Service	e			847570B 1 Year Support Servic	e MX847570B-SS110		
User Interface				artStudio MX847570B			
		LTE Option MX8475	70B-050	W-CDMA Option MX847570B-010			
	System Option	LTE Carrier Aggregation Option MX847570B-051 LTE Licensed Assisted	_	HSPA Evolution/ DC-HSDPA Option	TD-SCDMA Option MX847570B-040	GSM Option MX847570B-020	
		Access (LAA) Option MX847570B-052		MX847570B-011	P. 000		
				ended CSCF Option MX847570 5 Supplementary Service Option			
				S Basic Option MX847570B-083			
SmartStudio Licence	IMS	GBA Authentication Option MX847570B-084					
Licence		IMS Early Media Option MX847570B-085					
		RTP Frame Control Option MX847570B-086					
				AN Offload Basic Option MX84	7570B-070		
	WLAN			DG Option MX847570B-071			
				DSF Option MX847570B-072			
				ended ePDG Option MX847570 5 Script Basic Option MX847570			
	Scripting Option		0	AP Script Option MX847570B-0			
	Technical			847570B-060 1 Year Technical		TS160	
	Support Service			847570B-061 1 Year Technical			
				ick TRX Diagnosis MX847506B			
Remote Interfa	ce		9	artStudio Manager MX8475034			
				artphone Control Platform MX8	347504A		
		eCall Tester (Perpetual Licer MX703330E-PL	nse)	eCall Tester (Perpetual License) MX703330E-PL010	_	eCall Tester (Perpetual License) MX703330E-PL010	
		_		MSD ERA GLONASS Option MX703330E-031	_	MSD ERA GLONASS Option MX703330E-031	
eCall Option		_		EGTS Server ERA GLONASS Option MX703330E-032	_	EGTS Server ERA GLONASS Option MX703330E-032	
		NG112 LTE eCall (MX703330E-0	41	Multi-Cell Option MX703330E-061	_	Multi-Cell Option MX703330E-061	
		MX703330E 1-Year Support S MX703330E-SS	ervice	MX703330E 1-Year Support Service MX703330E-SS110	_	MX703330E 1-Year Support Service MX703330E-SS110	

Signalling Tester MD8475B Specifications

	RF Input/Output connector (Main, Aux 1, Aux 2)
	Connector: N type, Impedance: 50Ω, VSWR: ≤1.5 (500 MHz to 3 GHz)
	Reference oscillator
	Frequency: 10 MHz
	Level: TTL level
RF Connector	Connector: BNC type
	Startup characteristics: $\pm 5 \times 10^{-8}$ (10 minutes after power-on, referenced to frequency 24 hours after power-on)
	Aging rate: 2×10^{-8} /day, $\leq 1 \times 10^{-7}$ /year (referenced to frequency 24 hours after power-on) Temperature characteristics: $\leq \pm 2 \times 10^{-8}$
	External reference input
	Frequency: 10 MHz, Acceptable frequency range: ± 0.5 ppm, Level: ≥ 0 dBm, Impedance: 50Ω ,
	Connector: BNC type
	Frequency
	Frequency range: 350 MHz to 3.6 GHz
	Setting resolution: 100 kHz (Depending on MX847501A used)
	Accuracy: Based on reference oscillator accuracy
	Output level
	Level range: –130 to –10 dBm (Main, Aux1, Aux2)
Transmission Characteristics	Resolution: 0.1 dB
	Transmission level
	\pm 1.0 dB (-120 dBm \leq Output level, 350 MHz \leq Frequency \leq 3 GHz, +20°C to +30°C, after CAL)
	\pm 1.2 dB (-120 dBm \leq Output level, 3 GHz < Frequency \leq 3.6 GHz, +20°C to +30°C, after CAL)
	Signal purity
	Non-harmonic spurious: ≤–40 dBc (at ≥500 kHz frequency offset)
	Harmonics: ≤–25 dBc
	Frequency
	Frequency range: 350 MHz to 3.6 GHz
	Setting resolution: 100 kHz (Depending on MX847501A used)
	Level
	Maximum input level: +35 dBm (Average)
	Input level range: -60 to +35 dBm
	(with MD8475A-010, MD8475A-011, MD8475A-030, MD8475A-032, MD8475A-050, MD8475A-070) –30 to +40 dBm (in-burst average power) (with MD8475A-020)
	Reference level: -60 to +35 dBm
	Reception level (with MX847506A)
	MX847510A
Reception Characteristics	\pm 1.1 dB (-60 to +35 dBm, 350 MHz \leq Frequency \leq 3 GHz, +20°C to +30°C, after CAL)
	±1.3 dB (–60 to +35 dBm, 3 GHz < Frequency ≤ 3.6 GHz, +20°C to +30°C, after CAL)
	MX847520A
	\pm 1.1 dB (–30 to +40 dBm, 350 MHz \leq Frequency \leq 3 GHz, +20°C to +30°C, after CAL)
	±1.3 dB (–30 to +40 dBm, 3 GHz < Frequency \leq 3.6 GHz, +20°C to +30°C, after CAL)
	MX847550A
	\pm 1.1 dB (–50 to +35 dBm, 350 MHz \leq Frequency \leq 3 GHz, +20°C to +30°C, after CAL)
	\pm 1.3 dB (–50 to +35 dBm, 3 GHz < Frequency \leq 3.6 GHz, +20°C to +30°C, after CAL)
	$\pm 2.0 \text{ dB}$ (-60 to +35 dBm, 350 MHz \leq Frequency \leq 3.6 GHz, after CAL)
	Variable range
	Rx level setting resolution: 1 dB
	Display: Color TFT LCD screen, 12.1 inches (wide type), 1280 × 800 dots
	External interface
1	
	Trigger I/O: BNC
	Call Proc Timing I/O: 15-pin mini D-Sub connector
	Call Proc Timing I/O: 15-pin mini D-Sub connector Call Proc Serial I/O: D-sub connector, RS-232C level
	Call Proc Timing I/O: 15-pin mini D-Sub connector Call Proc Serial I/O: D-sub connector, RS-232C level Call Proc Ethernet A/B: RJ-45 connector, 10Base-T/100Base-TX/1000Base-T
General	Call Proc Timing I/O: 15-pin mini D-Sub connector Call Proc Serial I/O: D-sub connector, RS-232C level Call Proc Ethernet A/B: RJ-45 connector, 10Base-T/100Base-TX/1000Base-T Handset: RJ-11 connector
General	Call Proc Timing I/O: 15-pin mini D-Sub connector Call Proc Serial I/O: D-sub connector, RS-232C level Call Proc Ethernet A/B: RJ-45 connector, 10Base-T/100Base-TX/1000Base-T Handset: RJ-11 connector Headphone: 3.5-mm dia. headphone jack
General	Call Proc Timing I/O: 15-pin mini D-Sub connector Call Proc Serial I/O: D-sub connector, RS-232C level Call Proc Ethernet A/B: RJ-45 connector, 10Base-T/100Base-TX/1000Base-T Handset: RJ-11 connector Headphone: 3.5-mm dia. headphone jack Microphone: 3.5-mm dia. microphone jack
General	Call Proc Timing I/O: 15-pin mini D-Sub connector Call Proc Serial I/O: D-sub connector, RS-232C level Call Proc Ethernet A/B: RJ-45 connector, 10Base-T/100Base-TX/1000Base-T Handset: RJ-11 connector Headphone: 3.5-mm dia. headphone jack
General	Call Proc Timing I/O: 15-pin mini D-Sub connector Call Proc Serial I/O: D-sub connector, RS-232C level Call Proc Ethernet A/B: RJ-45 connector, 10Base-T/100Base-TX/1000Base-T Handset: RJ-11 connector Headphone: 3.5-mm dia. headphone jack Microphone: 3.5-mm dia. microphone jack USB: Type A, 4 ports
General	Call Proc Timing I/O: 15-pin mini D-Sub connector Call Proc Serial I/O: D-sub connector, RS-232C level Call Proc Ethernet A/B: RJ-45 connector, 10Base-T/100Base-TX/1000Base-T Handset: RJ-11 connector Headphone: 3.5-mm dia. headphone jack Microphone: 3.5-mm dia. microphone jack USB: Type A, 4 ports RS-232C: D-sub connector, conforms to RS-232C
General	Call Proc Timing I/O: 15-pin mini D-Sub connector Call Proc Serial I/O: D-sub connector, RS-232C level Call Proc Ethernet A/B: RJ-45 connector, 10Base-T/100Base-TX/1000Base-T Handset: RJ-11 connector Headphone: 3.5-mm dia. headphone jack Microphone: 3.5-mm dia. microphone jack USB: Type A, 4 ports RS-232C: D-sub connector, conforms to RS-232C GPIB: IEEE488 connector
General Power Supply	Call Proc Timing I/O: 15-pin mini D-Sub connector Call Proc Serial I/O: D-sub connector, RS-232C level Call Proc Ethernet A/B: RJ-45 connector, 10Base-T/100Base-TX/1000Base-T Handset: RJ-11 connector Headphone: 3.5-mm dia. headphone jack Microphone: 3.5-mm dia. microphone jack USB: Type A, 4 ports RS-232C: D-sub connector, conforms to RS-232C GPIB: IEEE488 connector VGA: Mini D-Sub connector
	Call Proc Timing I/O: 15-pin mini D-Sub connector Call Proc Serial I/O: D-sub connector, RS-232C level Call Proc Ethernet A/B: RJ-45 connector, 10Base-T/100Base-TX/1000Base-T Handset: RJ-11 connector Headphone: 3.5-mm dia. headphone jack Microphone: 3.5-mm dia. microphone jack USB: Type A, 4 ports RS-232C: D-sub connector, conforms to RS-232C GPIB: IEEE488 connector VGA: Mini D-Sub connector Ethernet 0/1: RJ-45 connector 10Base-T/100Base-TX/1000Base-T
Power Supply Dimensions and Mass	Call Proc Timing I/O: 15-pin mini D-Sub connector Call Proc Serial I/O: D-sub connector, RS-232C level Call Proc Ethernet A/B: RJ-45 connector, 10Base-T/100Base-TX/1000Base-T Handset: RJ-11 connector Headphone: 3.5-mm dia. headphone jack Microphone: 3.5-mm dia. microphone jack USB: Type A, 4 ports RS-232C: D-sub connector, conforms to RS-232C GPIB: IEEE488 connector VGA: Mini D-Sub connector Ethernet 0/1: RJ-45 connector 10Base-T/100Base-TX/1000Base-T 100 Vac to 120 Vac (±10%)/200 Vac to 240 Vac (~15%/+10%, Max.: 250 Vac), 50 Hz to 60 Hz (Rating), ≤600 VA (Max.) 426 (W) × 221.5 (H) × 398 (D) mm (excl. protrusions), <25 kg (with all options)
Power Supply	Call Proc Timing I/O: 15-pin mini D-Sub connector Call Proc Serial I/O: D-sub connector, RS-232C level Call Proc Ethernet A/B: RJ-45 connector, 10Base-T/100Base-TX/1000Base-T Handset: RJ-11 connector Headphone: 3.5-mm dia. headphone jack Microphone: 3.5-mm dia. microphone jack USB: Type A, 4 ports RS-232C: D-sub connector, conforms to RS-232C GPIB: IEEE488 connector VGA: Mini D-Sub connector Ethernet 0/1: RJ-45 connector 10Base-TX/100Base-TX/1000Base-T 100 Vac to 120 Vac (±10%)/200 Vac to 240 Vac (~15%/+10%, Max.: 250 Vac), 50 Hz to 60 Hz (Rating), ≤600 VA (Max.) 426 (W) × 221.5 (H) × 398 (D) mm (excl. protrusions), <25 kg (with all options)
Power Supply Dimensions and Mass Temperature Range & Humidity EMC	Call Proc Timing I/O: 15-pin mini D-Sub connectorCall Proc Serial I/O: D-sub connector, RS-232C levelCall Proc Ethernet A/B: RJ-45 connector, 10Base-T/100Base-TX/1000Base-THandset: RJ-11 connectorHeadphone: 3.5-mm dia. headphone jackMicrophone: 3.5-mm dia. microphone jackUSB: Type A, 4 portsRS-232C: D-sub connector, conforms to RS-232CGPIB: IEEE488 connectorVGA: Mini D-Sub connectorEthernet 0/1: RJ-45 connector 10Base-TX/1000Base-T100 Vac to 120 Vac (±10%)/200 Vac to 240 Vac (−15%/+10%, Max: 250 Vac), 50 Hz to 60 Hz (Rating), ≤600 VA (Max.)426 (W) × 221.5 (H) × 398 (D) mm (excl. protrusions), <25 kg (with all options)
Power Supply Dimensions and Mass Temperature Range & Humidity	Call Proc Timing I/O: 15-pin mini D-Sub connector Call Proc Serial I/O: D-sub connector, RS-232C level Call Proc Ethernet A/B: RJ-45 connector, 10Base-T/100Base-TX/1000Base-T Handset: RJ-11 connector Headphone: 3.5-mm dia. headphone jack Microphone: 3.5-mm dia. microphone jack USB: Type A, 4 ports RS-232C: D-sub connector, conforms to RS-232C GPIB: IEEE488 connector VGA: Mini D-Sub connector Ethernet 0/1: RJ-45 connector 10Base-TX/100Base-TX/1000Base-T 100 Vac to 120 Vac (±10%)/200 Vac to 240 Vac (~15%/+10%, Max.: 250 Vac), 50 Hz to 60 Hz (Rating), ≤600 VA (Max.) 426 (W) × 221.5 (H) × 398 (D) mm (excl. protrusions), <25 kg (with all options)

Signalling Tester MD8475B

Please specify the model/order number, name and quantity when ordering. The names listed in the chart below are Order Names. The actual name of the item may differ from the Order Name.

Model/Order No.	Name
	Main Frame
MD8475B	Signalling Tester
	Standard Accessories
MX847500B	Platform Software
MX847501B	Control Software
J1211	POWER CORD.3M
P0031A	USB Memory
P0035B	W-CDMA/GSM Test USIM (Standard UICC size)
P0035B7	W-CDMA/GSM Test USIM (Micro UICC Size)
J1440A	LAN Cable (3 m)
Z0541A	USB Mouse
Z0975A	Keyboard (USB)
A0131A	Handset
	Hardware Options
MD8475B-002	Extended RF
MD8475B-002	Fading IO Option
MD8475B-004	IP Extension Option
101004738-003	,
	Software Options
MX847502B	Multi-cell Software
MX847506B	Quick TRX Diagnosis
MX847508B	Multimedia Interface Software
MX847508B-001	AMR-WB
	User Interface
MX847570B	SmartStudio
MX847570B-010	W-CDMA Option
MX847570B-011	HSPA Evolution/DC-HSDPA Option
MX847570B-020	GSM Option
MX847570B-050	LTE Option
MX847570B-051	LTE Carrier Aggregation Option
MX847570B-052	LTE Licensed Assisted Access (LAA) Option
MX847570B-060	IMS Script Basic Option
MX847570B-061	XCAP Script Option
MX847570B-062	IMS Log Import Option
MX847570B-070	WLAN Offload Basic Option
MX847570B-071	ePDG Option
MX847570B-072	ANDSF Option
MX847570B-073	Extended ePDG Option
MX847570B-080	Extended CSCF Option
MX847570B-081	IMS Supplementary Service Option
MX847570B-083	RCS Basic Option
MX847570B-084	GBA Authentication Option
MX847570B-085	IMS Early Media Option
MX847570B-086	RTP Frame Control Option
	LTE System
MD8475B-070	Multi-signalling Unit
MD8475B-071	Enhanced Multi-signalling Unit
MX847550B	LTE Simulation Software
MX847550B-020	LTE 2×2 MIMO Option
MX847550B-021	LTE 4×4 MIMO Option
MX847550B-030	LTE Licensed Assisted Access (LAA) Option
MX847550B-040	LTE Carrier Aggregation Option
MX847550B-041	LTE Carrier Aggregation DL3CCs Option
MX847550B-042	LTE Carrier Aggregation DL4CCs Option
MX847550B-043	LTE Carrier Aggregation DL5CCs Option
MX847550B-060	LTE RoHC Option
MX847550B-070	LTE 20 Layers Extension Option
MD8475B-070	W-CDMA System
MX847510B	Multi-signalling Unit W-CDMA Simulation Software
MX847510B-011	HSPA Evolution/DC-HSDPA Option

Model/Order No.	Name
	GSM System
MD8475B-020	GSM Signalling Unit
MX847520B	GSM/GPRS Simulation Software
	TD-SCDMA System
MD8475B-070	Multi-signalling Unit
MX847540B	TD-SCDMA Simulation Software
	Automation Tools
MX847503A	SmartStudio Manager
MX847503A-601	SSM Test PKG European eCall
MX847503A-701	SSM Test PKG GOST 33467
MX847503A-923	eCall Tester Control Library
MX847504A	Smartphone Control Platform
Z1813A	USB Dongle (Automation)
ZIOIJA	
	Scenario Tools
MX847580B	SIDE Execution Software
MX847580B-018	SIP Execution Option
	Automotive Applications
MX703330E-PL010	eCall Tester (Perpetual License)
MX703330E-031	MSD ERA GLONASS Option
MX703330E-032	EGTS Server ERA GLONASS Option
MX703330E-041	NG112 LTE eCall Option
MX703330E-061	Multi-Cell Option
	Ciphering Options
MX847510B-050	W-CDMA Ciphering Option
MX847520B-050	GSM/GPRS Ciphering Option
MX847540B-050	TD-SCDMA Ciphering Option
MX847550B-050	LTE Ciphering Option
	Software Support Services
MX847570B-SS110	MX847570B 1 Year Support Service
MX703330E-SS110	MX703330E 1 Year Support Service
	Technical Support Services
MX847570B-TS160	MX847570B-060 1 Year Technical Support Service
MX847570B-TS161	MX847570B-061 1 Year Technical Support Service
MX703330E-TS110	MX703330E 1 Year Technical Support Service
	Upgrade Kits*
MD8475B-UG 🗆 01	MD8475A to MD8475B Upgrade
MD8475B-UG 02	MD8475A to MD8475B Upgrade (with Ciphering)
MD8475B-UG 02	MD8475A to MD8475B Upgrade (with SIDE)
MD8475B-UG 04	MD8475A to MD8475B Upgrade (with SiDE) MD8475A to MD8475B Upgrade (with Ciphering/SIDE)
MD8475B-UG 05	Windows 7 to Windows 10 Upgrade
MD8475B-UG 03	MSU Upgrade
MD8475B-UG 170	eMSU Upgrade (MD8475A to MD8475B)
MD8475B-UG 079	eMSU Upgrade (MD8475B-070 to MD8475B-071)
MD047ED 50010	Warranty
MD8475B-ES210 MD8475B-ES310	2 Years Extended Warranty Service
MD8475B-ES510	3 Years Extended Warranty Service 5 Years Extended Warranty Service
WD047 JD2E33 IU	S rears Extended Warranty Service

*: MD8475B-UG □ ##

 $\hfill\square$: Select from the following according to the option type.

1: Retrofit option (Must be returned to factory in Japan)

2: Retrofit option (Must be returned to service center outside of Japan)

Signalling Tester MD8475B Ordering Information

Signalling Tester MD8475B

Model/Order No.	Name
	Application parts
B0703A	Rack Mount Kit
B0726A	Carrying Case
J0004	Coaxial Adaptor (N (male)-SMA (female))
J0127A	Coaxial Cord, 1.0 m (BNC-P · RG58A/U · BNC-P)
J0127B	Coaxial Cord, 2.0 m (BNC-P · RG58A/U · BNC-P)
J0322B	Coaxial Cord, 1.0 m
J0322D	Coaxial Cord, 2.0 m
J0658	Adapter (SMA male-female L-type)
J0576B	Coaxial Cord, 1.0 m (N-P · 5D-2W · N-P)
J0576D	Coaxial Cord, 2.0 m (N-P · 5D-2W · N-P)
J1263	W-CDMA Interface Cable (UE connection cable)
J1287	HDD-SUB15P Cable
	(milli-inch, for connecting MN8110B)
J1333A	HDD-SUB15P Crossover Cable (inch)
J1398A	N-SMA ADAPTOR
J1416A	LVDS Cable
J1440A	LAN Cable
J1489A	PP2S OUTPUT CABLE
J1524A	Dsub15-BNC Conversion Cable
J1609A	Signal Divider
J1651A	MD8475A Sync In Cable (for 3CC Test)
J1674A	SMA/P-SMA/P Soft Rigid Cable
J1674E	SMA/P-SMA/P Soft Rigid Cable (5 pcs)
J1674K	SMA/P-SMA/P Soft Rigid Cable (10 pcs)
MN8150A	RF Combiner Unit
P0035B	W-CDMA/GSM Test USIM (Standard UICC Size)
P0035B7	W-CDMA/GSM Test USIM (Micro UICC Size)
P0135A6	Anritsu Test UICC GA (nano UICC Size)
P0135A7	Anritsu Test UICC GA (Micro UICC Size)
P0250A6	Anritsu Test UICC GT (nano UICC Size)
P0250A7	Anritsu Test UICC GT (Micro UICC Size)
P0260A6	Anritsu Test UICC GM (nano UICC Size)
P0260A7	Anritsu Test UICC GM (Micro UICC Size)
Z0749	MN8110B + Inch Screw Cable (for call processing I/O)
Z1858A	Divider (2 way)
Z1859A	Divider (3 way)
Z1908D	Standard Laptop for SSM
Z1919B	Standard Desktop for WLAN

Anritsu envision : ensure

United States

Anritsu Americas Sales Company 450 Century Parkway, Suite 190, Allen, TX 75013 U.S.A. Phone: +1-800-Anritsu (1-800-267-4878)

• Canada Anritsu Electronics Ltd. 700 Silver Seven Road, Suite 120, Kanata, Ontario K2V 1C3, Canada Phone: +1-613-591-2003 Fax: +1-613-591-1006

• Brazil

Anritsu Eletronica Ltda. Praça Amadeu Amaral, 27 - 1 Andar 01327-010 - Bela Vista - Sao Paulo - SP, Brazil Phone: +55-11-3283-2511 Fax: +55-11-3288-6940

• Mexico

Anritsu Company, S.A. de C.V. Blvd Miguel de Cervantes Saavedra #169 Piso 1, Col. Granada Mexico, Ciudad de Mexico, 11520, MEXICO Phone: +52-55-4169-7104

• United Kingdom

Anritsu EMEA Ltd. 200 Capability Green, Luton, Bedfordshire, LU1 3LU, U.K. Phone: +44-1582-433200 Fax: +44-1582-731303

• France

Anritsu S.A. 12 avenue du Québec, Bâtiment Iris 1- Silic 612, 91140 VILLEBON SUR YVETTE, France Phone: +33-1-60-92-15-50 Fax: +33-1-64-46-10-65

Germany

Anritsu GmbH Nemetschek Haus, Konrad-Zuse-Platz 1 81829 München, Germany Phone: +49-89-442308-0 Fax: +49-89-442308-55

• Italy

Anritsu S.r.l. Via Elio Vittorini 129, 00144 Roma, Italy Phone: +39-6-509-9711 Fax: +39-6-502-2425

• Sweden Anritsu AB

Isafjordsgatan 32C, 164 40 KISTA, Sweden Phone: +46-8-534-707-00

• Finland Anritsu AB

Teknobulevardi 3-5, FI-01530 VANTAA, Finland Phone: +358-20-741-8100 Fax: +358-20-741-8111

Denmark

Anritsu A/S c/o Regus Fairway, Arne Jacobsens Allé 7, 5th floor, 2300 Copenhagen S, Denmark Phone: +45-7211-2200

• Russia Anritsu EMEA Ltd.

Representation Office in Russia Tverskaya str. 16/2, bld. 1, 7th floor. Moscow, 125009, Russia Phone: +7-495-363-1694 Fax: +7-495-935-8962

• Spain

Anritsu EMEA Ltd. Representation Office in Spain

Paseo de la Castellana, 141. Planta 5, Edificio Cuzco IV 28046, Madrid, Spain Phone: +34-91-572-6761

• United Arab Emirates Anritsu EMEA Ltd.

Dubai Liaison Office

902, Aurora Tower, P O Box: 500311- Dubai Internet City Dubai, United Arab Emirates Phone: +971-4-3758479 Fax: +971-4-4249036

• India Anritsu India Private Limited

6th Floor, Indiqube ETA, No.38/4, Adjacent to EMC2, Doddanekundi, Outer Ring Road, Bengaluru – 560048, India Phone: +91-80-6728-1300 Fax: +91-80-6728-1301 Specifications are subject to change without notice.

• Singapore

Anritsu Pte. Ltd. 11 Chang Charn Road, #04-01, Shriro House Singapore 159640 Phone: +65-6282-2400 Fax: +65-6282-2533

• P.R. China (Shanghai) Anritsu (China) Co., Ltd. Room 2701-2705, Tower A,

Room 2/01-2/05, Tower A, New Caohejing International Business Center No. 391 Gui Ping Road Shanghai, 200233, P.R. China Phone: +86-21-6237-0898 Fax: +86-21-6237-0899

• P.R. China (Hong Kong)

Anritsu Company Ltd. Unit 1006-7, 10/F., Greenfield Tower, Concordia Plaza, No. 1 Science Museum Road, Tsim Sha Tsui East, Kowloon, Hong Kong, P.R. China Phone: +852-2301-4980 Fax: +852-2301-3545

• Japan

Anritsu Corporation 8-5, Tamura-cho, Atsugi-shi, Kanagawa, 243-0016 Japan Phone: +81-46-296-6509 Pax: +81-46-225-8352

• Korea

Anritsu Corporation, Ltd. SFL, 235 Pangyoyeok-ro, Bundang-gu, Seongnam-si, Gyeonggi-do, 13494 Korea Phone: +82-31-696-7750 Fax: +82-31-696-7751

Australia

Anritsu Pty. Ltd. Unit 20, 21-35 Ricketts Road, Mount Waverley, Victoria 3149, Australia Phone: +61-3-9558-8177 Fax: +61-3-9558-8255

• Taiwan

Anritsu Company Inc. 7F, No. 316, Sec. 1, NeiHu Rd., Taipei 114, Taiwan Phone: +886-2-8751-1816 Fax: +886-2-8751-1817

1911